Treasurer's Report Randy Drewyor, Treasurer/CFO



Monthly Financial Report – July 2021

- 1. Cash Reconciliation
- 2. Cash Summary All Funds
- 3. Disbursement Summary
- 4. Investment Portfolio
- 5. Monthly Financial Report (narrative of cash flows)
- 6. General Fund Financial Report (spreadsheet and graphic)
- 7. Federal & State Grants

Date: 08/17/2021 Time: 07:22

HURON CITY SCHOOL DISTRICT Cash Reconciliation as of 07/31/2021

Page: 1

Gross Depository Balances: Civista Civista Credit Card Account Total Depository Balances (Gross)	\$301,709.07 \$4,258.50	\$305,967.57
Adjustments to Bank Balance:		
Cash in Transit to Bank Outstanding Checks Adjustments:	\$0.00 (\$206,236.30)	
In Transit	(\$2.68)	
Total Adjustments to Bank Balance		(\$206,238.98)
Investments:		
Treasury Bonds and Notes	\$0.00	
Certificate of Deposits	\$0.00	
Other Securities Other Investments:	\$0.00	
UBS Investments	\$1,418,526.99	
Morgan Stanley	\$0.00	
5/3 Investments	\$698,281.29	
STAR Ohio	\$2,476,743.53	
STAR Plus	\$0.00	
Total Investments		\$4,593,551.81
Cash on Hand:		
Petty Cash:		
Change Cash:		
Cash with Fiscal Agent	\$0.00	
Total Cash on Hand		\$0.00
Total Balances		\$4,693,280.40
		• .,•••,=•••
Total Fund Balance		\$4,693,280.40
Depository Clearance Accounts:		
Total Clearance Account Balances		\$0.00
		ψ0.00

Treasurer

Full Account Code	Description	Initial Cash	MTD Received	FYTD Received	MTD Expended	FYTD Expended	Fund Balance	Encumbrance	Unencumbered Balance
001-0000	GENERAL FUND	\$ 3,683,838.09	\$ 1,481,119.83	\$ 1,481,119.83	\$ 1,508,821.60	\$ 1,508,821.60	\$ 3,656,136.32	\$ 3,206,884.91	\$ 449,251.41
001-9020	GENERAL	0.00	0.00	0.00	0.00	0.00	0.00	0.00	0.00
001-9194	BUS PURCHASE ALLOWANCE	53,368.84	0.00	0.00	0.00	0.00	53,368.84	0.00	53,368.84
002-9002	BOND RETIRE - HURON PUBLIC LIBRARY	305,446.79	0.00	0.00	0.00	0.00	305,446.79	285,073.75	20,373.04
003-9004	PERMANENT IMPROVEMENT FUND	234,292.27	0.00	0.00	21,230.43	21,230.43	213,061.84	441,443.92	(228,382.08)
006-0000	FOOD SERVICE FUND	150.95	65,122.31	65,122.31	93,483.69	93,483.69	(28,210.43)	134,085.00	(162,295.43)
006-9020	SANDI LUNCH FUND	12,522.46	0.00	0.00	0.00	0.00	12,522.46	0.00	12,522.46
007-9001	MEMORIAL SCHOLARSHIP FUND	48,385.60	250.00	250.00	22,684.55	22,684.55	25,951.05	6,950.00	19,001.05
007-9003	BOYS SOCCER SCHOLARSHIP	8,502.45	0.00	0.00	1,000.00	1,000.00	7,502.45	0.00	7,502.45
007-9004	FOOTBALL SCHOLARSHIPS	7,602.82	0.00	0.00	1,400.00	1,400.00	6,202.82	900.00	5,302.82
007-9005	SWIMMING SCHOLARSHIPS	1,351.89	0.00	0.00	1,000.00	1,000.00	351.89	0.00	351.89
007-9006	ADDISON AND OZELMA WILES SCHOLARSHIP FUND	2,230.98	0.00	0.00	0.00	0.00	2,230.98	0.00	2,230.98
007-9009	HURON STRONG - COVID-19 DONATIONS	113.17	0.00	0.00	0.00	0.00	113.17	0.00	113.17
007-9011	LEIDHEISER SCHOLARSHIP TRUST FUND	1,321.07	0.00	0.00	0.00	0.00	1,321.07	1,000.00	321.07
007-9015	THE POPPY MEMORIAL SCHLARSHIP FUND	6,678.00	0.00	0.00	2,000.00	2,000.00	4,678.00	0.00	4,678.00
007-9016	CROSS COUNTRY SCHOLARSHIP FUND	1,828.81	0.00	0.00	500.00	500.00	1,328.81	250.00	1,078.81
007-9017	TRACK SCHOLARSHIP FUND	2,000.00	0.00	0.00	1,500.00	1,500.00	500.00	500.00	0.00
007-9020	SCOTT KLAIBER MEMORIAL CROSS COUNTRY SCHOLARSHIP	6,582.00	0.00	0.00	2,000.00	2,000.00	4,582.00	1,000.00	3,582.00
007-9030	National Jr Honor Society Scholarship	0.00	0.00	0.00	0.00	0.00	0.00	0.00	0.00
007-9050	TIGER FUND GRANT	19,914.76	0.00	0.00	0.00	0.00	19,914.76	0.00	19,914.76
007-9051	WELLNESS INITIATIVE	13,212.64	0.00	0.00	0.00	0.00	13,212.64	0.00	13,212.64
007-9060	WOODLANDS EDUCATIONAL GARDEN	1,210.30	0.00	0.00	0.00	0.00	1,210.30	0.00	1,210.30
007-9070	HURON FALLEN SOLDIER MEMORIAL	1,171.24	0.00	0.00	0.00	0.00	1,171.24	0.00	1,171.24
007-9075	MC CORMICK FUND RAISING - DIAMOND JUBILEE	7,376.81	0.00	0.00	0.00	0.00	7,376.81	760.00	6,616.81
007-9090	SATANTA VONTHRON SCHOLARSHIP FUND	16,449.29	0.00	0.00	2,000.00	2,000.00	14,449.29	2,000.00	12,449.29
018-9002	HS BUILDING FUND	19,691.78	3,012.78	3,012.78	0.00	0.00	22,704.56	3,011.78	19,692.78
018-9003	MCCORMICK BUILDING FUND	9,874.66	0.00	0.00	0.00	0.00	9,874.66	0.00	9,874.66
018-9005	WOODLANDS BUILDING FUND	14,724.03	0.00	0.00	0.00	0.00	14,724.03	0.00	14,724.03
018-9006	WOODLANDS PLAYGROUND FUND	1.00	0.00	0.00	0.00	0.00	1.00	0.00	1.00
018-9007	SHAWNEE BUILDING FUND	5,815.23	0.00	0.00	0.00	0.00	5,815.23	1,300.00	4,515.23

Full Account Code	Description	Initial Cash	MTD Received	FYTD Received	MTD Expended	FYTD Expended	Fund Balance	Encumbrance	Unencumbered Balance
019-0000	OTHER GRANT	\$ 0.00	\$ 0.00	\$ 0.00	\$ 0.00	\$ 0.00	\$ 0.00	\$ 0.00	\$ 0.00
019-9020	ERIE COUNTY MENTAL HEALTH BOARD GRANT	13.09	0.00	0.00	0.00	0.00	13.09	0.00	13.09
019-9021	OCCRRA COVID PRESCHOOL GRANT	31.15	0.00	0.00	0.00	0.00	31.15	0.00	31.15
019-9116	OHIO SPACE GRANT	556.02	0.00	0.00	0.00	0.00	556.02	0.00	556.02
019-9121	ERIE COUNTY MENTAL HEALTH BOARD RULERGRANT	0.00	0.00	0.00	0.00	0.00	0.00	0.00	0.00
019-9219	ERIE COUNTY COMMUNITY FOUNDATION GRANT FY19	0.23	0.00	0.00	0.00	0.00	0.23	0.00	0.23
019-9221	MENTAL HEALTH GRANT COUNSELING PROGRAM	0.00	0.00	0.00	0.00	0.00	0.00	0.00	0.00
022-0000	DISTRICT AGENCY FUND - PUBLIC LIBRARY	0.00	0.00	0.00	0.00	0.00	0.00	0.00	0.00
022-9016	STATE TOURNAMENT ACCOUNT	3,200.00	0.00	0.00	3,048.02	3,048.02	151.98	0.00	151.98
200-9021	CLASS OF 2021	3,263.28	0.00	0.00	3,263.28	3,263.28	0.00	0.00	0.00
200-9022	CLASS OF 2022	373.05	0.00	0.00	0.00	0.00	373.05	0.00	373.05
200-9023	CLASS OF 2023	0.00	0.00	0.00	0.00	0.00	0.00	0.00	0.00
200-9209	NATIONAL HONOR SOCIETY	4,494.62	0.00	0.00	385.00	385.00	4,109.62	0.00	4,109.62
200-9210	MCCORMICK NATIONAL HONOR SOCIETY	4,048.97	0.00	0.00	1,000.00	1,000.00	3,048.97	0.00	3,048.97
200-9211	HIGH SCHOOL YEARBOOK	9,576.24	0.00	0.00	0.00	0.00	9,576.24	0.00	9,576.24
200-9213	HIGH SCHOOL STUDENT COUNCIL	11,834.70	20.00	20.00	442.32	442.32	11,412.38	1,327.99	10,084.39
200-9214	TEEN LEADERSHIP CORPS	2,043.30	0.00	0.00	0.00	0.00	2,043.30	0.00	2,043.30
200-9216	HS SPEECH AND DEBATE	51.05	0.00	0.00	0.00	0.00	51.05	0.00	51.05
200-9220	MCCORMICK STUDENT COUNCIL	5,728.13	0.00	0.00	41.00	41.00	5,687.13	0.00	5,687.13
200-9221	HIGH SCHOOL - MODEL UN	0.00	0.00	0.00	0.00	0.00	0.00	0.00	0.00
200-9222	HIGH SCHOOL ART CLUB	1,302.39	0.00	0.00	0.00	0.00	1,302.39	0.00	1,302.39
200-9232	MCCORMICK YEARBOOK	1,504.56	0.00	0.00	0.00	0.00	1,504.56	1,500.00	4.56
200-9234	STEAM CONCESSIONS - MCCORMICK	592.26	0.00	0.00	0.00	0.00	592.26	0.00	592.26
200-9241	HIGH SCHOOL ACADEMIC CHALLENGE TEAM	1,192.59	0.00	0.00	0.00	0.00	1,192.59	250.00	942.59
300-0000	ATHLETICS - HURON CITY SCHOOLS	2,124.80	240.00	240.00	17,880.98	17,880.98	(15,516.18)	21,411.04	(36,927.22)
300-9020	HALL OF FAME BANQUET	127.67	0.00	0.00	0.00	0.00	127.67	3,925.00	(3,797.33)
300-9215	HURON VOCAL MUSIC PROGRAM	24,386.43	0.00	0.00	0.00	0.00	24,386.43	0.00	24,386.43
300-9220	BIDDY BOYS BASKETBALL	1,689.10	0.00	0.00	216.77	216.77	1,472.33	0.00	1,472.33
300-9221	BIDDY BASEBALL	184.10	0.00	0.00	0.00	0.00	184.10	0.00	184.10
300-9222	BIDDY BOYS GOLF	928.87	810.00	810.00	0.00	0.00	1,738.87	100.00	1,638.87
300-9223	BIDDY TRACK (BOYS AND GIRLS)	9,392.49	0.00	0.00	331.05	331.05	9,061.44	3,465.00	5,596.44

Full Account Code	Description	Initial Cash	MTD Received	FYTD Received	MTD Expended	FYTD Expended	Fund Balance	Encumbrance	Unencumbered Balance
300-9224	BIDDY BOYS SOCCER	\$ 8,208.02	\$ 6,720.00	\$ 6,720.00	\$ 6,720.00	\$ 6,720.00	\$ 8,208.02	\$ 4,000.00	\$ 4,208.02
300-9225	BIDDY CHEERLEADING	4,153.49	0.00	0.00	0.00	0.00	4,153.49	104.00	4,049.49
300-9226	BIDDY CROSS COUNTRY	23,719.34	1,820.00	1,820.00	500.00	500.00	25,039.34	10,615.00	14,424.34
300-9227	BIDDY FOOTBALL	12,189.63	6,411.75	6,411.75	900.00	900.00	17,701.38	5,200.00	12,501.38
300-9228	BIDDY GIRLS GOLF	1,383.97	0.00	0.00	0.00	0.00	1,383.97	460.85	923.12
300-9229	BIDDY GIRLS SOCCER	1,702.76	0.00	0.00	0.00	0.00	1,702.76	0.00	1,702.76
300-9230	BIDDY GIRLS BASKETBALL	6,494.78	0.00	0.00	162.00	162.00	6,332.78	0.00	6,332.78
300-9232	BIDDY GIRLS TENNIS	1,609.64	0.00	0.00	0.00	0.00	1,609.64	0.00	1,609.64
300-9233	BIDDY SOFTBALL	8,299.51	0.00	0.00	0.00	0.00	8,299.51	0.00	8,299.51
300-9234	BIDDY SWIMMING	957.03	0.00	0.00	0.00	0.00	957.03	0.00	957.03
300-9235	BIDDY VOLLEYBALL	13,710.55	260.00	260.00	2,000.00	2,000.00	11,970.55	10,250.00	1,720.55
300-9236	BIDDY WRESTLING	2,896.29	520.00	520.00	0.00	0.00	3,416.29	0.00	3,416.29
300-9237	BIDDY BOWLING TEAM	3,548.89	0.00	0.00	0.00	0.00	3,548.89	0.00	3,548.89
300-9238	BIDDY BOYS TENNIS	296.72	0.00	0.00	0.00	0.00	296.72	0.00	296.72
300-9250	BIDDY - OTHER SCHOOL ACTIVIIES	0.00	0.00	0.00	0.00	0.00	0.00	0.00	0.00
401-9018	AUXILIARY SERVICES FY18 (COMPLETED)	0.00	0.00	0.00	0.00	0.00	0.00	0.00	0.00
401-9021	AUXILIARY SERVICES	0.00	0.00	0.00	0.00	0.00	0.00	0.00	0.00
401-9221	ST PETER AUXILIARY FY20 - FY21	10,434.97	0.00	0.00	1,915.91	1,915.91	8,519.06	7,331.63	1,187.43
401-9223	ST PETER AUXILIARY FY20 - FY21	0.00	0.00	0.00	7,631.25	7,631.25	(7,631.25)	16,830.80	(24,462.05)
439-9021	PUBLIC SCHOOL PRESCHOOL GRANT FY20	0.00	0.00	0.00	0.00	0.00	0.00	0.00	0.00
439-9022	PUBLIC SCHOOL PRESCHOOL GRANT FY22	0.00	0.00	0.00	0.00	0.00	0.00	0.00	0.00
451-9022	PUBLIC SCHOOLS CONNECTIVITY	0.00	0.00	0.00	0.00	0.00	0.00	0.00	0.00
467-0000	STUDENT WELLNESS AND SUCCESS FUND	0.00	0.00	0.00	0.00	0.00	0.00	0.00	0.00
467-9020	STUDENT WELLNESS & SUPPORT RESTRICTED FUNDS	254,452.96	0.00	0.00	27,085.34	27,085.34	227,367.62	173,500.00	53,867.62
499-9020	MISCELLANEOUS STATE GRANT FUND	3,485.40	0.00	0.00	0.00	0.00	3,485.40	1,729.04	1,756.36
499-9121	MISCELLANEOUS STATE GRANT FUND	0.00	0.00	0.00	0.00	0.00	0.00	0.00	0.00
507-9021	ESSER I	5,382.01	5,218.25	5,218.25	14,286.24	14,286.24	(3,685.98)	11,899.52	(15,585.50)
507-9023	ESSER II	121,251.07	21,634.81	21,634.81	158,333.42	158,333.42	(15,447.54)	155,446.07	(170,893.61)
510-9021	CORONA RELIEF FUND	0.00	0.00	0.00	0.00	0.00	0.00	0.00	0.00
510-9121	BROADBAND OHIO CONNECTIVITY GRANT	0.00	0.00	0.00	0.00	0.00	0.00	0.00	0.00
516-9021	IDEA-B 2021 SPECIAL EDUCATION	0.00	21,035.19	21,035.19	46,482.36	46,482.36	(25,447.17)	0.00	(25,447.17)
516-9022	IDEA-B SPECIAL EDUCATION	0.00	0.00	0.00	0.00	0.00	0.00	0.00	0.00

Full Account Code	Description	Initial Cash	MTD Received	FYTD Received	MTD Expended	FYTD Expended	Fund Balance	Encumbrance	Unencumbered Balance
572-9021	TITLE I 2021 IMPROVING BASIC PROGRAMS	\$ 5,115.18	\$ 14,672.83	\$ 14,672.83	\$ 40,487.12	\$ 40,487.12	\$ (20,699.11)	\$ 0.00	\$ (20,699.11)
572-9022	TITLE I IMPROVING BASIC PROGRAMS	0.00	0.00	0.00	0.00	0.00	0.00	0.00	0.00
572-9121	EXPANDING OPPORTUNITIES GRANT	0.00	0.00	0.00	0.00	0.00	0.00	0.00	0.00
572-9220	TITLE I DISADVANTAGED CHILDREN	0.00	0.00	0.00	0.00	0.00	0.00	0.00	0.00
587-9021	IDEA 2021 EARLY CHILDHOOD SPECIAL EDUCATION	0.00	0.00	0.00	0.00	0.00	0.00	0.00	0.00
587-9022	IDEA EARLY CHILDHOOD SPECIAL EDUCATION	0.00	0.00	0.00	0.00	0.00	0.00	0.00	0.00
590-9021	IMPROVING TEACHER QUALITY	6,300.00	1,156.00	1,156.00	13,756.00	13,756.00	(6,300.00)	0.00	(6,300.00)
590-9022	IMPROVING TEACHER QUALITY	0.00	0.00	0.00	1,300.00	1,300.00	(1,300.00)	1,100.00	(2,400.00)
599-9021	MISCELLANEOUS FED. GRANT FUND	0.00	787.23	787.23	1,632.28	1,632.28	(845.05)	0.00	(845.05)
599-9022	MISCELLANEOUS FED. GRANT FUND	0.00	0.00	0.00	0.00	0.00	0.00	0.00	0.00
Grand Total		\$ 5,069,889.23	\$ 1,630,810.98	\$ 1,630,810.98	\$ 2,007,420.61	\$ 2,007,420.61	\$ 4,693,279.60	\$ 4,515,605.30	\$ 177,674.30

Reference Number Check Nu	ımber Type	Date	Name	Vendor # Status	Reconcile Date Void Date	Amount
22338	6753 ACCOUNTS_PAYA BLE	7/15/2021	CAPITAL ONE PUBLIC FUNDING LLC	900039 RECONCILED	7/15/2021	\$ 5,880.43
22302	6754 PAYROLL	7/2/2021	HURON CITY SCHOOL DISTRICT	RECONCILED	7/15/2021	37,373.10
22304	6755 ACCOUNTS_PAYA BLE	7/8/2021	HURON CITY SCHOOLS FOR MEDICAR	900011 RECONCILED	7/15/2021	4,845.83
22303	6756 ACCOUNTS_PAYA BLE	7/8/2021	SCHOOL EMPLOYEES RETIREMENT	900023 RECONCILED	7/15/2021	15.08
22335	6757 ACCOUNTS_PAYA BLE	7/15/2021	OHIO SCHOOLS COUNCIL	900006 RECONCILED	7/15/2021	685.00
22337	6758 ACCOUNTS_PAYA BLE	7/15/2021	VISION SERVICE PLAN	900028 RECONCILED	7/15/2021	1,788.18
22281	6759 PAYROLL	7/2/2021	HURON CITY SCHOOL DISTRICT	RECONCILED	7/19/2021	350,825.42
22336	6760 ACCOUNTS_PAYA BLE	7/15/2021	HURON EMPLOYEE INSURANCE	900009 RECONCILED	7/15/2021	145,078.30
22340	6761 ACCOUNTS_PAYA BLE	7/15/2021	SCHOOL EMPLOYEES RETIREMENT	900023 RECONCILED	7/19/2021	13.65
22332	6762 PAYROLL	7/16/2021	HURON CITY SCHOOL DISTRICT	RECONCILED	7/16/2021	370,178.50
22339	6763 ACCOUNTS_PAYA BLE	7/15/2021	HURON CITY SCHOOLS FOR MEDICAR	900011 RECONCILED	7/15/2021	5,572.74
22369	6764 ACCOUNTS_PAYA BLE	7/19/2021	AMERICAN FIDELITY ASSURANCE CO	900013 RECONCILED	7/19/2021	5,671.05
22409	6765 ACCOUNTS_PAYA BLE	7/27/2021	SCHOOL EMPLOYEES RETIREMENT	900023 RECONCILED	7/27/2021	40.95
22410	6766 PAYROLL	7/27/2021	HURON CITY SCHOOL DISTRICT	RECONCILED	7/27/2021	339,772.14
22411	6767 ACCOUNTS_PAYA BLE	7/27/2021	HURON CITY SCHOOLS FOR MEDICAR	900011 RECONCILED	7/27/2021	4,837.46
22412	6768 ACCOUNTS_PAYA BLE	7/27/2021	STATE CHARGES	900038 RECONCILED	7/27/2021	88,448.00
22413	6769 ACCOUNTS_PAYA BLE	7/27/2021	SCHOOL EMPLOYEES RETIREMENT	900002 RECONCILED	7/27/2021	25,715.00
22438	6770 ACCOUNTS_PAYA	7/30/2021	SCHOOL	900023 RECONCILED	7/30/2021	65.07

Reference Number Cl	heck Number Type Date	Name	Vendor # Status	Reconcile Date Void Date	e Amount
	BLE	EMPLOYEES RETIREMENT			
22282	108273 ACCOUNTS_PAYA 7/2/2021 BLE	OHIO ASSOCIATION OF	5066 RECONCILED	7/31/2021	\$ 1,128.00
22284	108274 ACCOUNTS_PAYA 7/2/2021 BLE	LOWE'S COMPANIES INC	12478 RECONCILED	7/31/2021	76.95
22285	108275 ACCOUNTS_PAYA 7/2/2021 BLE	CARDMEMBER SERVICES	300680 RECONCILED	7/31/2021	3,048.02
22288	108276 ACCOUNTS_PAYA 7/2/2021 BLE	SC STRATEGIC SOLUTIONS	301386 RECONCILED	7/31/2021	10,670.00
22286	108277 ACCOUNTS_PAYA 7/2/2021 BLE	REPUBLIC SERVICES #263	302029 RECONCILED	7/8/2021	3,966.98
22283	108278 ACCOUNTS_PAYA 7/2/2021 BLE	HUDL	302600 RECONCILED	7/31/2021	3,349.00
22287	108279 ACCOUNTS_PAYA 7/2/2021 BLE	CENTURYLINK	302858 RECONCILED	7/7/2021	1,914.00
22289	108280 ACCOUNTS_PAYA 7/2/2021 BLE	RACHEL WIXEY AND ASSOCIATES LLC	302958 RECONCILED	7/31/2021	145.36
22294	108281 ACCOUNTS_PAYA 7/7/2021 BLE	BOOKS A MILLION, INC	303463 RECONCILED	7/31/2021	6.48
22301	108282 ACCOUNTS_PAYA 7/7/2021 BLE	COMDOC INC	302968 RECONCILED	7/19/2021	5,727.69
22292	108283 ACCOUNTS_PAYA 7/7/2021 BLE	EDUCATIONAL SERVICE CENTER OF	303213 RECONCILED	7/31/2021	6,062.00
22298	108284 ACCOUNTS_PAYA 7/7/2021 BLE	HURON ACE HARDWARE	3213 RECONCILED	7/31/2021	71.90
22293	108285 ACCOUNTS_PAYA 7/7/2021 BLE	HURON, CITY OF	8039 RECONCILED	7/31/2021	3,833.44
22295	108286 ACCOUNTS_PAYA 7/7/2021 BLE	OG INSTRUCTION	303284 RECONCILED	7/31/2021	9,720.00
22296	108287 ACCOUNTS_PAYA 7/7/2021 BLE	OHIO EDISON COMPANY	15004 RECONCILED	7/31/2021	51.81
22300	108288 ACCOUNTS_PAYA 7/7/2021 BLE	OHIO SCHOOLS COUNCIL	15011 RECONCILED	7/31/2021	417.26
22291	108289 ACCOUNTS_PAYA 7/7/2021 BLE	SAN BAY COMPANY	19005 RECONCILED	7/31/2021	1,183.00
22290	108290 ACCOUNTS_PAYA 7/7/2021 BLE	SCOIR, INC	303328 RECONCILED	7/31/2021	1,180.00
22299	108291 ACCOUNTS_PAYA 7/7/2021 BLE	SUBURBAN SCHOOL TRANSPORTATIO N	302674 RECONCILED	7/31/2021	3,206.00
22297	108292 ACCOUNTS_PAYA 7/7/2021 BLE	TFN CAMPS & CLINICS, INC	303252 OUTSTANDING		2,000.00
22305	108293 ACCOUNTS_PAYA 7/9/2021 BLE	AMERICAN EXPRESS	300290 RECONCILED	7/9/2021	2,252.49

Reference Number	Check Number Type	Date Name	Vendor # Status	Reconcile Date	Void Date	Amount
22314	108294 ACCOUNTS_PAYA 7/13/ BLE	2021 HURON ACE HARDWARE	3213 RECONCILED	7/31/2021		\$ 59.68
22316	108295 ACCOUNTS_PAYA 7/13/ BLE		4072 RECONCILED	7/31/2021		15,350.00
22323	108296 ACCOUNTS_PAYA 7/13/ BLE	2021 ESC OF LORAIN COUNTY	6035 RECONCILED	7/31/2021		710.54
22320	108297 ACCOUNTS_PAYA 7/13/ BLE	2021 FIRELANDS REGIONAL MED CTR	6045 RECONCILED	7/31/2021		187.60
22321	108298 ACCOUNTS_PAYA 7/13/ BLE		9139 RECONCILED	7/31/2021		41.00
22328	108299 ACCOUNTS_PAYA 7/13/ BLE	2021 JOSTENS INC	10005 RECONCILED	7/19/2021		9.52
22322	108300 ACCOUNTS_PAYA 7/13/ BLE	2021 BUCKEYE TREE & CRANE SERVICE	13491 RECONCILED	7/31/2021		2,025.00
22313	108301 ACCOUNTS_PAYA 7/13/ BLE	2021 OHIO EDISON COMPANY	15004 RECONCILED	7/31/2021		23.96
22319	108302 ACCOUNTS_PAYA 7/13/ BLE	2021 OHIO DEPARTMENT OF JOB AND	15398 RECONCILED	7/31/2021		86.00
22312	108303 ACCOUNTS_PAYA 7/13/ BLE		18198 RECONCILED	7/31/2021		21,421.07
22326	108304 ACCOUNTS_PAYA 7/13/ BLE		19005 RECONCILED	7/31/2021		273.00
22318	108305 ACCOUNTS_PAYA 7/13/ BLE	2021 JR FUNDING SUPPORT SERVICES	300007 RECONCILED	7/31/2021		350.00
22310	108306 ACCOUNTS_PAYA 7/13/ BLE	2021 SCHOOL OUTFITTERS LLC	300045 RECONCILED	7/31/2021		580.10
22325	108307 ACCOUNTS_PAYA 7/13/ BLE	2021 THE OHIO STATE UNIVERSITY	301246 RECONCILED	7/31/2021		1,500.00
22311	108308 ACCOUNTS_PAYA 7/13/ BLE	2021 QUADIENT LEASING USA, INC.	301538 RECONCILED	7/31/2021		468.39
22306	108309 ACCOUNTS_PAYA 7/13/ BLE	2021 LAWNGUISE	301618 RECONCILED	7/31/2021		2,525.00
22307	108310 ACCOUNTS_PAYA 7/13/ BLE	2021 ON THE BALL SOCCER	302180 VOID	7	//13/2021	8,400.00
22329	108311 ACCOUNTS_PAYA 7/13/ BLE	2021 THE SANDUSKY PAINT COMPANY INC	302937 RECONCILED	7/31/2021		275.29
22315	108312 ACCOUNTS_PAYA 7/13/ BLE		302958 RECONCILED	7/31/2021		131.64
22317	108313 ACCOUNTS_PAYA 7/13/ BLE		303008 RECONCILED	7/31/2021		86.57
22324	108314 ACCOUNTS_PAYA 7/13/		303187 RECONCILED	7/31/2021		500.00

Reference Number Ch	eck Number Type Date	Name	Vendor # Status	Reconcile Date Void Date	Amount
	BLE	COLLEGE			
22308	108315 ACCOUNTS_PAYA 7/13/2021 BLE	COPORATE COMPASS TRAINING	303194 RECONCILED	7/31/2021	\$ 1,300.00
22327	108316 ACCOUNTS_PAYA 7/13/2021 BLE	TRANSFINDER CORPORATION	303285 RECONCILED	7/31/2021	4,750.00
22309	108317 ACCOUNTS_PAYA 7/13/2021 BLE	USI Insurance Services National, Inc	303304 RECONCILED	7/31/2021	46,480.00
22330	108318 ACCOUNTS_PAYA 7/13/2021 BLE	DROSSCO CUSTOM HARDWOOD	4072 RECONCILED	7/31/2021	3,000.00
22331	108319 ACCOUNTS_PAYA 7/14/2021 BLE	ON THE BALL SOCCER	302180 RECONCILED	7/31/2021	6,720.00
22334	108320 ACCOUNTS_PAYA 7/15/2021 BLE	BOWLING GREEN STATE UNIVERSITY	302487 RECONCILED	7/31/2021	4,750.00
22333	108321 ACCOUNTS_PAYA 7/15/2021 BLE	MALONE UNIVERSITY	303476 RECONCILED	7/31/2021	1,900.00
22354	108322 ACCOUNTS_PAYA 7/16/2021 BLE	ARBOR SCIENTIFIC	300735 VOID	7/16/2021	24.95
22365	108323 ACCOUNTS_PAYA 7/16/2021 BLE	AUTOMATED LOGIC CONTRACTING SERVICE, INC	301405 RECONCILED	7/31/2021	994.00
22344	108324 ACCOUNTS_PAYA 7/16/2021 BLE	TELESYSTEM	301007 VOID	7/16/2021	777.40
22347	108325 ACCOUNTS_PAYA 7/16/2021 BLE	CAROLINA BIOLOGICAL SUPPLY CO	301687 RECONCILED	7/31/2021	1,736.41
22351	108326 ACCOUNTS_PAYA 7/16/2021 BLE	CINTAS CORPORATION LOC. 318	3492 RECONCILED	7/31/2021	68.14
22342	108327 ACCOUNTS_PAYA 7/16/2021 BLE	EDUCATIONAL INNOVATIONS INC	301678 RECONCILED	7/31/2021	332.81
22353	108328 ACCOUNTS_PAYA 7/16/2021 BLE	SHARON L ENDERLE	5154 RECONCILED	7/31/2021	21.26
22363	108329 ACCOUNTS_PAYA 7/16/2021 BLE	FIRELANDS CORPORATE HEALTH CTR	6202 RECONCILED	7/31/2021	440.00
22343	108330 ACCOUNTS_PAYA 7/16/2021 BLE	GENE PTACEK & SON FIRE	301700 RECONCILED	7/31/2021	2,011.75
22348	108331 ACCOUNTS_PAYA 7/16/2021 BLE	HURON ACE HARDWARE	3213 RECONCILED	7/31/2021	132.32
22346	108332 ACCOUNTS_PAYA 7/16/2021 BLE	LEARNING WITHOUT TEARS	300344 RECONCILED	7/31/2021	173.58
22358	108333 ACCOUNTS_PAYA 7/16/2021	MACGILL & CO	13385 RECONCILED	7/31/2021	403.20

Reference Number C	Check Number Type Date	Name	Vendor # Status	Reconcile Date Void Date	Amount
	BLE				
22349	108334 ACCOUNTS_PAYA 7/16/2021 BLE	MUSIC IS ELEMENTARY	13347 RECONCILED	7/31/2021	\$ 141.68
22360	108335 ACCOUNTS_PAYA 7/16/2021 BLE	NASSP/NHS	14899 RECONCILED	7/31/2021	385.00
22364	108336 ACCOUNTS_PAYA 7/16/2021 BLE	OHIO SCHOOL BUS MECHANIC	15263 OUTSTANDING		30.00
22356	108337 ACCOUNTS_PAYA 7/16/2021 BLE	OIAAA	302006 RECONCILED	7/31/2021	185.00
22355	108338 ACCOUNTS_PAYA 7/16/2021 BLE	RENAISSANCE LEARNING INC	18198 RECONCILED	7/31/2021	4,543.75
22341	108339 ACCOUNTS_PAYA 7/16/2021 BLE	RIDDELL/ ALL AMERICAN SPORTS	1064 RECONCILED	7/31/2021	13,479.83
22352	108340 ACCOUNTS_PAYA 7/16/2021 BLE	SAN BAY COMPANY	19005 RECONCILED	7/31/2021	186.52
22359	108341 ACCOUNTS_PAYA 7/16/2021 BLE	SANDUSKY YACHT CLUB	302747 RECONCILED	7/31/2021	610.80
22361	108342 ACCOUNTS_PAYA 7/16/2021 BLE	SCIENCE TAKE OUT LLC	301176 RECONCILED	7/31/2021	485.79
22357	108343 ACCOUNTS_PAYA 7/16/2021 BLE	SMETZER PAINT & SUPPLY LLC	300487 RECONCILED	7/31/2021	91.63
22366	108344 ACCOUNTS_PAYA 7/16/2021 BLE	STAPLES ADVANTAGE	19987 RECONCILED	7/19/2021	56.98
22362	108345 ACCOUNTS_PAYA 7/16/2021 BLE	STARFALL EDUCATION	301761 OUTSTANDING		270.00
22345	108346 ACCOUNTS_PAYA 7/16/2021 BLE	THE OHIO STATE UNIVERSITY	301246 RECONCILED	7/31/2021	6,478.55
22350	108347 ACCOUNTS_PAYA 7/16/2021 BLE	TREASURER STATE OF OHIO	20531 RECONCILED	7/31/2021	334.25
22367	108348 ACCOUNTS_PAYA 7/16/2021 BLE	ARBOR SCIENTIFIC	300735 RECONCILED	7/31/2021	209.98
22368	108349 ACCOUNTS_PAYA 7/16/2021 BLE	TELESYSTEM	301007 RECONCILED	7/20/2021	892.10
22388	108350 ACCOUNTS_PAYA 7/20/2021 BLE	ADVANCED HEALTH LTD	16641 OUTSTANDING		13,700.00
22375	108351 ACCOUNTS_PAYA 7/20/2021 BLE	ASHLAND UNIVERSITY	301604 RECONCILED	7/31/2021	2,500.00
22386	108352 ACCOUNTS_PAYA 7/20/2021 BLE	BAY AREA GAS CONSORTIUM	2529 OUTSTANDING		3,525.24
22372	108353 ACCOUNTS_PAYA 7/20/2021 BLE	BRAINPOP LLC	300641 RECONCILED	7/31/2021	3,087.50
22381	108354 ACCOUNTS_PAYA 7/20/2021 BLE	CINTAS CORPORATION LOC. 318	3492 RECONCILED	7/31/2021	31.93
22378	108355 ACCOUNTS_PAYA 7/20/2021 BLE	COLUMBIA GAS OF OHIO	3249 RECONCILED	7/31/2021	1,411.46

Reference Number Chee	ck Number Type Date	Name	Vendor # Status	Reconcile Date Void Date	Amount
22374	108356 ACCOUNTS_PAYA 7/20/2021 BLE	FLINN SCIENTIFIC INC	6093 RECONCILED	7/31/2021	\$ 1,146.38
22383	108357 ACCOUNTS_PAYA 7/20/2021 BLE	GOLF TEAM PRODUCTS INC	303306 RECONCILED	7/31/2021	530.00
22380	108358 ACCOUNTS_PAYA 7/20/2021 BLE	LORIS PRINTING & PARTY CENTER	12387 RECONCILED	7/31/2021	38.50
22377	108359 ACCOUNTS_PAYA 7/20/2021 BLE	LYRICS2LEARN	302831 OUTSTANDING		300.00
22385	108360 ACCOUNTS_PAYA 7/20/2021 BLE	OHIO EDISON COMPANY	15005 RECONCILED	7/31/2021	7,010.64
22370	108361 ACCOUNTS_PAYA 7/20/2021 BLE	OHIO EDISON COMPANY	15004 RECONCILED	7/31/2021	875.14
22384	108362 ACCOUNTS_PAYA 7/20/2021 BLE	OHIO UNIVERSITY	302602 RECONCILED	7/31/2021	4,000.00
22376	108363 ACCOUNTS_PAYA 7/20/2021 BLE	RACHEL WIXEY AND ASSOCIATES LLC	302958 RECONCILED	7/31/2021	394.92
22382	108364 ACCOUNTS_PAYA 7/20/2021 BLE	JOSHUA K ROSE	303479 OUTSTANDING		1,237.15
22371	108365 ACCOUNTS_PAYA 7/20/2021 BLE	STAPLES ADVANTAGE	19987 RECONCILED	7/30/2021	91.18
22389	108366 ACCOUNTS_PAYA 7/20/2021 BLE	THE OHIO STATE UNIVERSITY	301246 RECONCILED	7/31/2021	500.00
22387	108367 ACCOUNTS_PAYA 7/20/2021 BLE	THE SANDUSKY PAINT COMPANY INC	302937 RECONCILED	7/31/2021	88.35
22373	108368 ACCOUNTS_PAYA 7/20/2021 BLE	UNIVERSITY OF TOLEDO	301606 OUTSTANDING		2,000.00
22379	108369 ACCOUNTS_PAYA 7/20/2021 BLE	WHITE HOUSE ARTESIAN SPRINGS	23058 RECONCILED	7/31/2021	25.00
22392	108370 ACCOUNTS_PAYA 7/20/2021 BLE	SHIFFLER EQUIPMENT SALES INC	19036 RECONCILED	7/31/2021	87.99
22390	108371 ACCOUNTS_PAYA 7/20/2021 BLE	THE SANDUSKY PAINT COMPANY INC	302937 RECONCILED	7/30/2021	224.50
22391	108372 ACCOUNTS_PAYA 7/20/2021 BLE	WVU	302949 RECONCILED	7/31/2021	1,750.00
22406	108373 ACCOUNTS_PAYA 7/26/2021 BLE	ASHLAND UNIVERSITY	301604 OUTSTANDING		1,000.00
22407	108374 ACCOUNTS_PAYA 7/26/2021 BLE	BOWLING GREEN STATE	302487 OUTSTANDING		500.00
22403	108375 ACCOUNTS_PAYA 7/26/2021 BLE	UNIVERSITY CINTAS CORPORATION LOC. 318	3492 OUTSTANDING		31.93
22404	108376 ACCOUNTS_PAYA 7/26/2021	HAMMER-	302107 OUTSTANDING		95.95

Reference Number	Check Number Type Date	Name	Vendor # Status	Reconcile Date Void Date Amount	
	BLE	HUBER'S INC			
22395	108377 ACCOUNTS_PAYA 7/26/2021 BLE	HOUGHTON MIFFLIN HARCOURT	8027 RECONCILED	7/27/2021 \$ 52	26.26
22398	108378 ACCOUNTS_PAYA 7/26/2021 BLE	HURON ACE HARDWARE	3213 OUTSTANDING	4	5.08
22396	108379 ACCOUNTS_PAYA 7/26/2021 BLE	LORIS PRINTING & PARTY CENTER	12387 OUTSTANDING	31	1.58
22408	108380 ACCOUNTS_PAYA 7/26/2021 BLE	NORTH POINT EDUCATIONAL	5011 OUTSTANDING	35,63	2.55
22397	108381 ACCOUNTS_PAYA 7/26/2021 BLE	OSBA	15389 OUTSTANDING	1,54	0.00
22394	108382 ACCOUNTS_PAYA 7/26/2021 BLE	POINT SPRING & DRIVESHAFT CO	16633 OUTSTANDING	2,09	6.71
22405	108383 ACCOUNTS_PAYA 7/26/2021 BLE	SLIPPERY ROCK UNIVERSITY	302624 OUTSTANDING	2,00	00.00
22402	108384 ACCOUNTS_PAYA 7/26/2021 BLE	STARFALL EDUCATION	301761 OUTSTANDING	27	0.00
22399	108385 ACCOUNTS_PAYA 7/26/2021 BLE	BREWER- GARRETT	302975 OUTSTANDING	1,49	95.30
22401	108386 ACCOUNTS_PAYA 7/26/2021 BLE	THE UNIVERSITY OF TOLEDO	302606 OUTSTANDING	50	00.00
22400	108387 ACCOUNTS_PAYA 7/26/2021 BLE	TURNITIN	16657 OUTSTANDING	2,88	34.35
22393	108388 ACCOUNTS_PAYA 7/26/2021 BLE	VINSON GROUP, LLC	303174 OUTSTANDING	30,63	0.08
22415	108389 ACCOUNTS_PAYA 7/29/2021 BLE	BARNES NURSERY INC	2004 OUTSTANDING	3	85.00
22423	108390 ACCOUNTS_PAYA 7/29/2021 BLE	BETSCHMAN SECURITY INC	300759 OUTSTANDING	7	2.00
22418	108391 ACCOUNTS_PAYA 7/29/2021 BLE	BRICKER & ECKLER, LLP	423 OUTSTANDING	4,05	53.70
22420	108392 ACCOUNTS_PAYA 7/29/2021 BLE	CHEMICAL SERVICE & SUPPLIES	3442 OUTSTANDING	1,77	8.70
22417	108393 ACCOUNTS_PAYA 7/29/2021 BLE	CLEVELAND STATE UNIVERSITY	302623 OUTSTANDING	50	00.00
22427	108394 ACCOUNTS_PAYA 7/29/2021 BLE	EQUIPAARTS	302965 OUTSTANDING	33	83.67
22425	108395 ACCOUNTS_PAYA 7/29/2021 BLE	FIRST FILTER LLC	300232 OUTSTANDING	12	20.00
22419	108396 ACCOUNTS_PAYA 7/29/2021 BLE	FLINN SCIENTIFIC INC	6093 OUTSTANDING	1	1.08
22421	108397 ACCOUNTS_PAYA 7/29/2021 BLE	GILBERT HEATING & AIR CONDITIONING INC	303242 OUTSTANDING	41	5.00

Disbursement Summary Report

Reference Number	Check Number Type	Date	Name	Vendor # Status	Reconcile Date Void Date	Amount
22416	108398 ACCOUNTS_PAYA	A 7/29/2021	SHERI	303058 OUTSTANDING		\$ 250.00
22414	BLE 108399 ACCOUNTS_PAYA BLE	A 7/29/2021	GLENAMAN HOUGHTON MIFFLIN HARCOURT	8027 RECONCILED	7/30/2021	1,368.27
22426	108400 ACCOUNTS_PAYA BLE	A 7/29/2021	CAPITAL ONE COMMERCIAL	302854 RECONCILED	7/30/2021	293.57
22422	108401 ACCOUNTS_PAYA BLE	A 7/29/2021	NOTRE DAME COLLEGE	302708 OUTSTANDING		1,000.00
22424	108402 ACCOUNTS_PAYA BLE	A 7/29/2021	JONATHAN PENWELL	302934 OUTSTANDING		750.00
22428	108403 ACCOUNTS_PAYA BLE	A 7/29/2021	PIONEER MANUFATURING CO INC	302095 OUTSTANDING		2,000.00
22429	108404 ACCOUNTS_PAYA BLE	A 7/29/2021	STAPLES ADVANTAGE	19987 RECONCILED	7/30/2021	42.32
22430	108405 ACCOUNTS_PAYA BLE	A 7/29/2021	THE OHIO STATE UNIVERSITY	301246 OUTSTANDING		3,206.00
22431	108406 ACCOUNTS_PAYA BLE	A 7/30/2021	BRICKER & ECKLER, LLP	423 OUTSTANDING		3,044.40
22436	108407 ACCOUNTS_PAYA BLE	A 7/30/2021	NORTH POINT EDUCATIONAL	5011 OUTSTANDING		224.40
22433	108408 ACCOUNTS_PAYA BLE	A 7/30/2021	ONSOLVE	300560 OUTSTANDING		2,650.72
22432	108409 ACCOUNTS_PAYA BLE	A 7/30/2021	ASHLAND UNIVERSITY	301604 OUTSTANDING		1,400.00
22434	108410 ACCOUNTS_PAYA BLE	A 7/30/2021	TAC	301778 OUTSTANDING		70.00
22435	108411 ACCOUNTS_PAYA BLE	A 7/30/2021	CENTURYLINK	302858 RECONCILED	8/6/2021	1,914.32
22437	108412 ACCOUNTS_PAYA BLE	A 7/30/2021	EDGENUITY INC	302948 OUTSTANDING		9,000.00
Grand Total						\$ 1,764,867.14

Grand Total

\$ 1,764,867.14

Huron City School District

Investment Portfolio

As of July 31, 2021

Star Ohio Money Market <u>Term</u> n/a	<u>Amount</u> \$2,476,743.53	<u>Interest</u> 0.10%	Interest Paid monthly	<u>Maturity</u> n/a
nya	<i>72,</i> 770,773.33	0.10/0	montiny	ny a
Star Ohio Plus Money Market				
<u>Term</u> n/a	<u>Amount</u> \$0.00	<u>Interest</u>	<u>Interest Paid</u> monthly	Maturity Date
nγα	\$0.00		montiny	
Morgan Stanle CD	Υ.			
<u>Term</u>	<u>Amount</u> \$0.00	<u>Interest</u>	<u>Interest Paid</u> monthly	<u>Maturity</u>
UBS Fixed Income				
<u>Term</u>	Amount	<u>Interest</u>	Interest Paid	<u>Maturity</u>
Varies	\$1,417,736.07	varies	monthly	varies
Fifth Third Money Market				
Term	Amount	Interest	Interest Paid	Maturity
n/a	\$698,295.71	0.10%	monthly	n/a

Total \$4,592,775.31



Huron City School District

Monthly Financial Report

Fiscal Year 2022 Revenue and Expenditure Activity Through July

Randy Drewyor Treasurer/CFO



Table of Contents

FISCAL YEAR 2022 REVENUE AND EXPENDITURE ANALYSIS THROUGH JULY	3
FISCAL YEAR 2022 MONTHLY REVENUE ANALYSIS - JULY	4
FISCAL YEAR 2022 REVENUE ANALYSIS - JULY	5
FISCAL YEAR 2022 MONTHLY EXPENDITURE ANALYSIS - JULY	6
FISCAL YEAR 2022 EXPENDITURE ANALYSIS - JULY	7

FISCAL YEAR 2022 REVENUE AND EXPENDITURE ANALYSIS THROUGH JULY

1. ACTUAL COMPARED TO FORECAST VARIANCE AND NET FAVORABILITY ANALYSIS

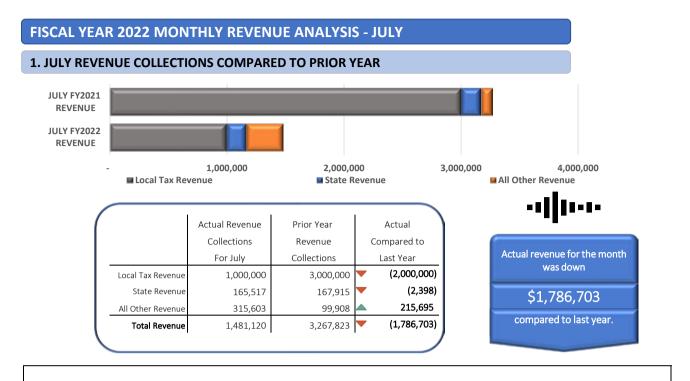


2. VARIANCE AND CASH BALANCE COMPARISON



3. FISCAL YEAR 2022 REVENUE SHORTFALL/SURPLUS ANALYSIS (BASED UPON ACTUAL/ESTIMATED VARIANCE)





Variance due to timing and amount of tax advance.

2. ACTUAL REVENUE RECEIVED THROUGH JULY COMPARED TO THE PRIOR YEAR



Actual Revenu Collections		Prior Year Revenue Current Year Collections Compared to			COMPARED TO THE SAME PERIOD, TOTAL REVENUES AN	
	For July	For July		Last Year		
Local Tax Revenue	1,000,000	3,000,000		(2,000,000)		\$1,786,703
State Revenue	165,517	167,915		(2,398)	- 1-1	JI,700,705
All Other Revenue	315,603	99,908		215,695		LOWER THAN THE PREVIOU
Total Revenue	1,481,120	3,267,823		(1,786,703)		YEAR

FISCAL YEAR 2022 REVENUE ANALYSIS - JULY

3. POSSIBLE CASH FLOW VARIANCE FROM FORECAST DUE TO FYTD ACTUAL RESULTS

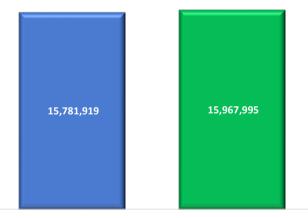
CURRENT YEAR-TO-DATE REVENUE COLLECTIONS INDICATE A	$\left(\right)$		Forecast Annual Revenue	Cash Flow Actual/Estimated Calculated	Current Year Forecast Compared to
			Estimates	Annual Amount	Actual/Estimated
\$186,076		Local Tax Revenue	12,136,888	12,136,888	(0)
Ş100,070		State Revenue	2,326,799	2,312,322	(14,477)
		All Other Revenue	1,318,232	1,518,786	200,554
FAVORABLE COMPARED TO FORECAST		Total Revenue	15,781,919	15,967,995	186,076

The district's current cash flow, both actual and estimated indicate a favorable variance of \$186,076

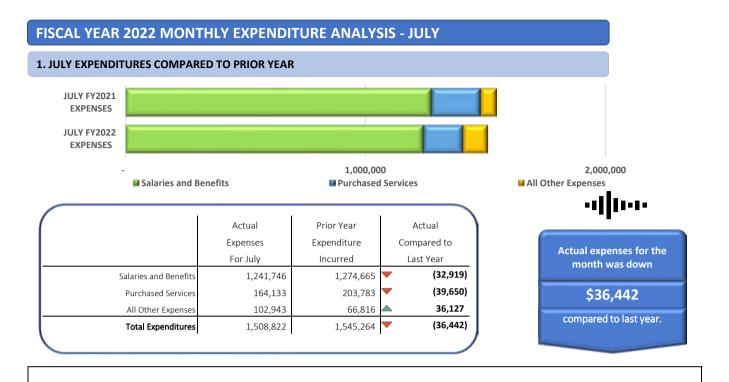
The full impact of the Fair School Funding Plan has not been incorporated into the budget. Any adjustment will be made once the district's final funding numbers are communicated by the state.

4. REVENUE VARIANCE ANALYSIS OF POTENTIAL IMPACT

Results through July indicate that Fiscal Year 2022 actual/estimated revenue could total \$15,967,995, a favorable variance of \$186,076 compared to the annual forecast total revenue. This means the forecast cash balance could be improved. Comparison of 5 Year Forecast Total Revenue with Actual + Estimated Monthly Cash Flow

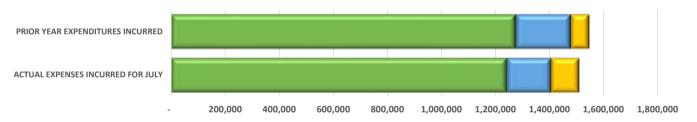


2022 5-Year Forecast Total Revenue July Actual Revenue Collected Todate plus August - June Estimated Revenue Collections



Due to supply channel issues, supply and capital spending has been front loaded in FY22.

2. ACTUAL EXPENSES INCURRED THROUGH JULY COMPARED TO THE PRIOR YEAR



	Actual Expenses For July	Prior Year Expenditures Incurred	Actual Compared to Last Year	Compared to the same period, total expenditures are
Salaries and Benefits Purchased Services	1,241,746 164,133	1,274,665 203,783	(32,919)	\$36,442
All Other Expenses	102,943	66,816		
Total Expenditures	1,508,822	1,545,264	▼ (36,442)	lower than the previous year

FISCAL YEAR 2022 EXPENDITURE ANALYSIS - JULY

3. POSSIBLE CASH FLOW VARIANCE FROM FORECAST DUE TO FYTD ACTUAL RESULTS

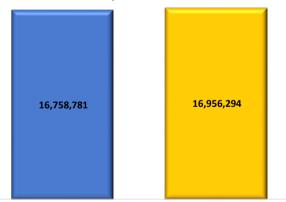
CURRENT YEAR-TO-DATE	(Cash Flow	Forecasted
EXPENDITURES INDICATE A		Forecasted	Actual/Estimated	amount
EXPENDITORES INDICATE A		Annual	Calculated	compared to
		Expenses	Annual Amount	Actual/Estimated
\$197,513	Salaries and Benefits	12,097,613	12,325,556	A 227,943
	Purchased Services	3,504,066	3,459,361	• (44,705)
JNFAVORABLE COMPARED	All Other Expenses	1,157,103	1,171,377	▲
TO FORECAST	Total Expenditures	16,758,781	16,956,294	197,513

The district's current cash flow, both actual and estimated expenditures indicate a unfavorable variance of \$197,513.

Budget adjustments will be made as the staffing and enrollment numbers are finalized.

4. EXPENDITURE VARIANCE ANALYSIS OF POTENTIAL IMPACT

Results through July indicate that Fiscal Year 2022 actual/estimated expenditures could total \$16,956,294 which has a unfavorable expenditure variance of \$197,513. This means the forecast cash balance could be reduced. Comparison of 5 Year Forecast Total Expenditures with Actual + Estimated Monthly Cash Flow



2022 5-Year Forecast Total Expenditures July Actual Expended to-date plus August - June Estimated Expenditures

Fiscal Year 2021-22							
July 2021							
GENERAL FUND	Budget	Current Fiscal	% of	Actual	Prior Fiscal	% of	% CHANGE
HURON CITY SCHOOL DISTRICT	FY 21-22	YTD	Total	FY 20-21	YTD	Total	FY 21 TO FY 22
REVENUE						· ·	
Beginning Cash Balance		3,683,838			4,353,632		
Real Estate Taxes	10,003,357	1,000,000	10.0%	9,830,215	3,000,000	30.5%	-66.7%
Public Utilities Personal Property	826,732	0	0.0%	813,487	0	0.0%	#DIV/0!
Unrestricted State Aid	2,282,279	163,003	7.1%	2,276,098	165,401	7.3%	-1.4%
Restricted State Aid	30,042	2,514	8.4%	30,165	2,514	8.3%	0.0%
Property Tax Allocation - Rollback & Homestead	1,306,799	0	0.0%	1,301,945	0	0.0%	
Tuition	885,187	62,465	7.1%	976,505	68,203	7.0%	-8.4%
Interest	43,325	(54)	-0.1%	9,762	992	10.2%	-105.4%
All other	321,298	6,853	2.1%	264,278	684	0.3%	901.9%
Total General Fund Revenue	15,699,019	1,234,781	7.9%	15,502,455	3,237,794	20.9%	-61.9%
	Budget	Current Fiscal	% of	Actual	Prior Fiscal	% of	% CHANGE
	FY 21-22	YTD	Total	FY 20-21	YTD	Total	FY 21 TO FY 22
EXPENSES							
Salaries	8,623,036	979,308	11.4%	8,457,859	991,251	11.7%	-1.2%
Benefits	3,474,577	262,438	7.6%	3,258,180	308,206	9.5%	-14.8%
Purchased Services	3,504,066	164,133	4.7%	3,412,670	203,783	6.0%	-19.5%
Supplies	427,359	54,887	12.8%	391,790	22,881	5.8%	139.9%
Capital Outlay	147,227	26,402	17.9%	70,596	0	0.0%	#DIV/0!
Notes & Interest	142,229	0	0.0%	139,725	142,087	101.7%	0.0%
Other Expenses	315,289	48,004	15.2%	264,021	49,935	18.9%	-3.9%
Transfers Out	75,000	0	0.0%	58,504	0	0.0%	0.0%
Total General Fund Expenses	16,708,783	1,535,172	9.2%	16,053,345	1,718,143	10.7%	-10.6%
Net Cash Flow Fiscal Year to Date		(300,391)			1,519,651		
Ending Cash Balance		3,383,447			5,873,283	Huron C	ity Schools
Outstanding Purchase Orders		3,206,885			3,075,987	Huron 7	Tigers
Unencumbered Cash Balance		176,562			2,797,296		
True Days Cash		4			64	6	
Estimated Cost Per Day		45,777			43,982		

	EXPENSE ITEM	FISCAL YTD
Huron City Schools	Salaries	\$979,308
0	Fringe Benefits	\$262,438
Huron Cash Ti	Purchased Services	\$164,133
	Supplies/Materials	\$54,887
The Arts	Capital Outlay	\$26,402
	Notes & Interest	\$0
	Other Expenditures	\$48,004
	Transfers & Advances	\$0
	Total Expenditures	\$1,535,172
		 Salaries Fringe Benefits Purchased Services Supplies/Materials Capital Outlay Notes & Interest Other Expenditures Transfers & Advances



Huron City School District

Federal Programs Summary FY2021

Program Name:	Fund/SCC	Initial Allocation:	Total Revenues:	Total Expenses:	Cash Balance:	Encumbrances:	Remaining Balance:
Title I - Improving Basic Programs	572.9021	\$262,594.79	\$222,080.87	\$222,080.87	\$0.00	\$5,584.12	\$34,929.80
Expanding Opportunities Grant	572.9121	\$4,507.94	\$4,060.00	\$4,060.00	\$0.00	\$0.00	\$447.94
Title IIA - Supporting Effective Instruction	590.9021	\$38,327.14	\$18,997.60	\$18,997.60	\$0.00	\$10,018.50	\$9,311.04
Title IV - Student Support and Academic Enrichment	599.9021	\$23,125.00	\$12,182.80	\$12,182.80	\$0.00	\$0.00	\$10,942.20
IDEA-B - Special Education	516.9021	\$302,407.87	\$289,384.62	\$289,384.52	\$0.10	\$0.00	\$13,023.35
IDEA Early Childhood Special Education	587.9021	\$10,113.05	\$7,813.42	\$7,813.42	\$0.00	\$0.00	\$2,299.63
ESSER II	507.9023	\$710,335.21	\$113,923.60	\$113,923.60	\$0.00	\$113,196.19	\$483,215.42
ESSER I	507.9021	\$193,663.50	\$145,328.04	\$145,328.04	\$0.00	\$7,874.67	\$40,460.79
Student Wellness	467.9020	\$490,070.80	\$344,421.91	\$235,617.84	\$254,452.96	\$0.00	\$254,452.96
BroadbandOhio Connectivity	510.9121	\$40,290.00	\$38,903.36	\$38,903.36	\$0.00	\$0.00	\$1,386.64
State CARES	510.9021	\$60,976.03	\$60,976.03	\$60,976.03	\$0.00	\$0.00	\$0.00
Early Childhood Education - State	439.9021	\$64,000.00	\$64,000.00	\$64,000.00	\$0.00	\$0.00	\$0.00
Totals Activity through July 31, 2021	:	\$2,200,411.33	\$1,322,072.25	\$1,213,268.08	\$254,453.06	\$136,673.48	\$850,469.77