# Treasurer's Report Randy Drewyor, Treasurer/CFO



### **Monthly Financial Report – September 2020**

- 1. Cash Reconciliation
- 2. Cash Summary All Funds (separate document)
- 3. Disbursement Summary (separate document)
- 4. Investment Portfolio
- 5. Monthly Financial Report (narrative of cash flows) (separate document)
- 6. General Fund Financial Report (spreadsheet and graphic)
- 7. Federal & State Grants

Date: 10/01/2020 Time: 11:06

## HURON CITY SCHOOL DISTRICT Cash Reconciliation as of 09/30/2020

Page: 1

Gross Depository Balances: Civista Civista Credit Card Account	\$533,590.55 \$11,296.59	<b>4</b> 5.44.005.44
Total Depository Balances (Gross)		\$544,887.14
Adjustments to Bank Balance:		
Cash in Transit to Bank	\$0.00	
Outstanding Checks	(\$78,433.18)	
Adjustments:		
Total Adjustments to Bank Balance		(\$78,433.18)
Investments:		
Treasury Bonds and Notes	\$0.00	
Certificate of Deposits	\$0.00	
Other Securities	\$0.00	
Other Investments:	•	
UBS Investments	\$1,416,123.34	
Morgan Stanley	\$101,180.20	
5/3 Investments STAR Ohio	\$698,171.37 \$4.183,456.35	
STAR Onlo STAR Plus	\$4,182,456.35 \$550,003.46	
Total Investments	ΨΟΟΟ,00Ο.40	\$6,947,934.72
Cash on Hand:		
Petty Cash: Change Cash:		
Cash with Fiscal Agent	\$0.00	
Total Cash on Hand		\$0.00
rotal Gastron Haria		φοισσ
Total Balances		\$7,414,388.68
Total Fund Balance		\$7,414,388.68
Depository Clearance Accounts:		
. ,		**
Total Clearance Account Balances		\$0.00
	Treasure	r

### **Huron City School District**

#### **Investment Portfolio**

### As of September 30, 2020

CI4	$\Delta$	•
Star	<i>(</i> )	กาก
Duai	`	

Money Market

 $\begin{array}{c|cccc} \underline{Term} & \underline{Amount} & \underline{Interest} & \underline{Interest\ Paid} & \underline{Maturity} \\ n/a & \$4,182,456.45 & 0.25\% & monthly & n/a \end{array}$ 

#### **Star Ohio Plus**

Money Market

Term Amount Interest Paid Maturity Date n/a \$550,003.46 0.25% monthly n/a

### **Morgan Stanley**

CD

TermAmount<br/>\$101,180.20Interest<br/>0.35%Interest Paid<br/>monthlyMaturity<br/>5/3/21

### **UBS**

Fixed Income

TermAmountInterestInterest PaidMaturityVaries\$1,416,123.34variesmonthlyvaries

#### Fifth Third

Money Market

Term<br/>n/aAmount<br/>\$698,171.37Interest<br/>1.58%Interest Paid<br/>monthlyMaturity<br/>n/a

Total \$6.647,934.72

#### Fiscal Year 2020-2021 September 2020

GENERAL FUND	Budget	Current Fiscal	% of	Actual	Prior Fiscal	% of		% CHANGE
HURON CITY SCHOOL DISTRICT	FY 20-21	YTD	Total	FY 19-20	YTD	Total		FY 21 TO FY 20
REVENUE								
Beginning Cash Balance		4,907,000			5,608,948			
Real Estate Taxes	9,955,466	4,301,365	43.2%	9,770,688	4,208,200	43.1%		2.2%
Public Utilities Personal Property	741,877	366,003	49.3%	698,646	332,643			10.0%
Unrestricted State Aid	2,047,473	514,845	25.1%	2,081,551	597,299	28.7%		-13.8%
Restricted State Aid	49,484	7,541	15.2%	27,800	7,533	27.1%		0.1%
Property Tax Allocation - Rollback & Homestead	1,354,871	648,528	47.9%	1,362,547	653,048	47.9%		
Tuition	978,593	250,721	25.6%	988,484	205,629	20.8%		21.9%
Interest	95,542	4,563	4.8%	127,391	49,221	38.6%		-90.7%
All other	335,635	16,658	5.0%	338,630	87,729	25.9%		-81.0%
	•							
Total General Fund Revenue	15,558,941	6,110,224	39.3%	15,395,737	6,141,302	39.9%	·	-0.5%

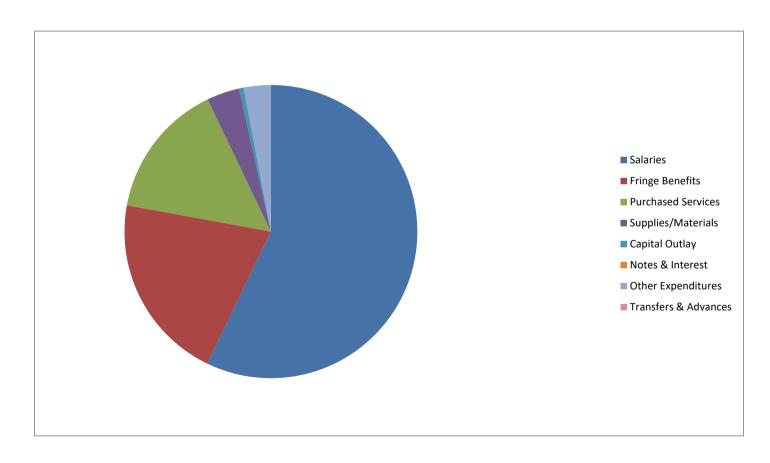
	Budget	Current Fiscal	% of	Actual	Prior Fiscal	% of		% CHANGE
	FY 20-21	YTD	Total	FY 19-20	YTD	Total		FY 21 TO FY 20
<i>EXPENSES</i>								
Salaries	8,588,073	2,372,040	27.6%	8,515,854	2,380,212	28.0%		-0.3%
Benefits	3,267,727	858,366	26.3%	3,113,224	834,255	26.8%		2.9%
Purchased Services	3,364,596	622,790	18.5%	3,287,950	513,424	15.6%		21.3%
Supplies	464,962	149,861	32.2%	433,289	169,413	39.1%		-11.5%
Capital Outlay	83,714	20,746	24.8%	80,906	20,826	25.7%		-0.4%
Notes & Interest	142,087	0	0.0%	142,087	0	0.0%		0.0%
Other Expenses	317,450	124,372	39.2%	311,689	162,919	52.3%		-23.7%
Transfers & Advances Out	75,000	0	0.0%	100,000	0	0.0%		0.0%
			•					
Total General Fund Expenses	16,303,609	4,148,175	25.4%	15,984,999	4,081,048	25.5%	·	1.6%

Net Cash Flow Fiscal Year to Date	1,962,049	2,060,254
Ending Cash Balance	6,869,048	7,669,201
Outstanding Purchase Orders	2,516,915	976,824
Unencumbered Cash Balance	4,352,133	6,692,377
True Days Cash	97	153
Estimated Cost Per Day	44,667	43,795





EXPENSE ITEM	FISCAL YTD
Salaries	\$2,372,040
Fringe Benefits	\$858,366
Purchased Services	\$622,790
Supplies/Materials	\$149,861
Capital Outlay	\$20,746
Notes & Interest	\$0
Other Expenditures	\$124,372
Transfers & Advances	\$0
Total Expenditures	\$4,148,175



## **Cash Summary Report**

Full Account Code	Description	Initial Cash	MTD Received	FYTD Received	MTD Expended	FYTD Expended	Fund Balance	Encumbrance	Unencumbered Balance
001-0000	GENERAL FUND	\$ 4,353,632.51	\$ 947,797.71	\$ 6,144,576.70	\$ 1,280,722.02	\$ 4,148,176.13	\$ 6,350,033.08	\$ 2,516,914.61	\$ 3,833,118.47
001-9194	BUS PURCHASE ALLOWANCE	53,368.84	0.00	0.00	0.00	0.00	53,368.84	0.00	53,368.84
002-9002	BOND RETIRE - HURON PUBLIC LIBRARY	312,635.26	17,110.15	127,360.44	0.63	1,859.54	438,136.16	288,197.50	149,938.66
003-9004	PERMANENT IMPROVEMENT FUND	114,462.96	24,318.07	217,772.21	123,021.49	159,337.26	172,897.91	272,913.09	(100,015.18)
006-0000	FOOD SERVICE FUND	0.00	5,594.70	51,348.69	47,478.09	108,227.70	(56,879.01)	128,871.08	(185,750.09)
006-9020	SANDI LUNCH FUND	9,827.46	595.00	595.00	0.00	0.00	10,422.46	0.00	10,422.46
007-9001	MEMORIAL SCHOLARSHIP FUND	41,859.60	0.00	0.00	1,000.00	16,783.00	25,076.60	2,000.00	23,076.60
007-9003	BOYS SOCCER SCHOLARSHIP	10,002.45	0.00	0.00	0.00	1,500.00	8,502.45	0.00	8,502.45
007-9004	FOOTBALL SCHOLARSHIPS	5,292.82	0.00	0.00	0.00	0.00	5,292.82	900.00	4,392.82
007-9005	SWIMMING SCHOLARSHIPS	1,751.89	0.00	0.00	0.00	500.00	1,251.89	0.00	1,251.89
007-9006	ADDISON AND OZELMA WILES SCHOLARSHIP FUND	2,230.98	0.00	0.00	0.00	0.00	2,230.98	0.00	2,230.98
007-9009	HURON STRONG - COVID-19 DONATIONS	28,193.17	0.00	0.00	0.00	28,080.00	113.17	0.00	113.17
007-9011	LEIDHEISER SCHOLARSHIP TRUST FUND	321.07	0.00	0.00	0.00	0.00	321.07	0.00	321.07
007-9015	POPPY ROTH LEE MISCHLER MEMORIAL FUND	8,678.00	0.00	0.00	0.00	0.00	8,678.00	2,000.00	6,678.00
007-9016	CROSS COUNTRY SCHOLARSHIP FUND	1,253.08	0.00	0.00	0.00	1,000.00	253.08	500.00	(246.92)
007-9017	TRACK SCHOLARSHIP FUND	839.17	0.00	0.00	0.00	600.00	239.17	0.00	239.17
007-9020	SCOTT KLAIBER MEMORIAL CROSS COUNTRY SCHOLARSHIP	8,115.00	0.00	100.00	0.00	2,000.00	6,215.00	0.00	6,215.00
007-9030	National Jr Honor Society Scholarship	0.00	0.00	0.00	0.00	0.00	0.00	0.00	0.00
007-9050	TIGER FUND GRANT	17,452.61	1,931.00	1,931.00	0.00	0.00	19,383.61	0.00	19,383.61
007-9051	WELLNESS INITIATIVE	7,464.09	9,920.00	9,920.00	0.00	23.45	17,360.64	0.00	17,360.64
007-9060	WOODLANDS EDUCATIONAL GARDEN	1,051.30	55.00	55.00	100.00	100.00	1,006.30	0.00	1,006.30
007-9070	HURON FALLEN SOLDIER MEMORIAL	1,611.24	0.00	0.00	0.00	0.00	1,611.24	650.00	961.24
007-9075	MC CORMICK FUND RAISING - DIAMOND JUBILEE	7,251.81	0.00	0.00	0.00	0.00	7,251.81	779.77	6,472.04
007-9090	SATANTA VONTHRON SCHOLARSHIP FUND	20,439.29	0.00	0.00	0.00	4,000.00	16,439.29	0.00	16,439.29
018-9002	HS BUILDING FUND	9,633.65	0.00	0.00	0.00	0.00	9,633.65	0.00	9,633.65
018-9003	MCCORMICK BUILDING FUND	9,425.40	0.00	0.00	0.00	0.00	9,425.40	100.00	9,325.40
018-9005	WOODLANDS BUILDING FUND	13,160.68	640.00	640.00	122.47	122.47	13,678.21	566.03	13,112.18
018-9006	WOODLANDS PLAYGROUND FUND	1.00	0.00	0.00	0.00	0.00	1.00	0.00	1.00
018-9007	SHAWNEE BUILDING FUND	4,534.21	1,000.00	1,200.00	200.00	200.00	5,534.21	1,796.00	3,738.21
019-9019	DORN FOUNDATION GRANT	0.00	10,000.00	10,000.00	0.00	0.00	10,000.00	0.00	10,000.00

## **Cash Summary Report**

Full Account Code	Description	Initial Cash	MTD Received	FYTD Received	MTD Expended   1	FYTD Expended	Fund Balance	Encumbrance	Unencumbered Balance
019-9020	ERIE COUNTY MENTAL HEALTH BOARD GRANT	\$ 0.00	\$ 0.00	\$ 10,969.00	\$ 297.00	\$ 10,955.91	\$ 13.09	\$ 0.00	\$ 13.09
019-9116	OHIO SPACE GRANT	503.02	0.00	0.00	0.00	0.00	503.02	0.00	503.02
019-9219	ERIE COUNTY COMMUNITY FOUNDATION GRANT FY19	0.23	0.00	0.00	0.00	0.00	0.23	0.00	0.23
022-0000	DISTRICT AGENCY FUND - PUBLIC LIBRARY	0.00	2,281.32	16,981.35	0.09	247.94	16,733.41	16,733.11	0.30
022-9016	STATE TOURNAMENT ACCOUNT	691.59	0.00	0.00	0.00	0.00	691.59	180.00	511.59
200-9020	CLASS OF 2020	9,933.44	0.00	0.00	0.00	0.00	9,933.44	0.00	9,933.44
200-9021	CLASS OF 2021	3,786.44	0.00	(45,226.00)	0.00	(46,560.00)	5,120.44	0.00	5,120.44
200-9022	CLASS OF 2022	0.00	0.00	0.00	0.00	0.00	0.00	0.00	0.00
200-9209	NATIONAL HONOR SOCIETY	4,279.37	0.00	0.00	0.00	385.00	3,894.37	0.00	3,894.37
200-9210	MCCORMICK NATIONAL HONOR SOCIETY	3,968.36	0.00	0.00	0.00	0.00	3,968.36	0.00	3,968.36
200-9211	HIGH SCHOOL YEARBOOK	8,165.24	135.00	850.00	0.00	99.00	8,916.24	0.00	8,916.24
200-9213	HIGH SCHOOL STUDENT COUNCIL	13,355.97	0.00	0.00	211.96	1,211.96	12,144.01	802.20	11,341.81
200-9214	TEEN LEADERSHIP CORPS	2,262.78	0.00	750.00	0.00	0.00	3,012.78	1,000.00	2,012.78
200-9216	HS SPEECH AND DEBATE	51.05	0.00	0.00	0.00	0.00	51.05	0.00	51.05
200-9220	MCCORMICK STUDENT COUNCIL	6,834.92	0.00	0.00	0.00	0.00	6,834.92	0.00	6,834.92
200-9221	HIGH SCHOOL - MODEL UN	0.00	1,650.00	1,650.00	0.00	0.00	1,650.00	0.00	1,650.00
200-9222	HIGH SCHOOL ART CLUB	1,302.39	0.00	0.00	0.00	0.00	1,302.39	0.00	1,302.39
200-9232	MCCORMICK YEARBOOK	1,499.91	0.00	0.00	0.00	673.35	826.56	0.00	826.56
200-9234	STEAM CONCESSIONS - MCCORMICK	592.26	0.00	0.00	0.00	0.00	592.26	0.00	592.26
200-9241	HIGH SCHOOL ACADEMIC CHALLENGE TEAM	2,044.59	0.00	0.00	0.00	0.00	2,044.59	0.00	2,044.59
300-0000	ATHLETICS - HURON CITY SCHOOLS	29,030.76	15,396.00	21,277.10	12,790.35	48,099.58	2,208.28	14,445.91	(12,237.63)
300-9020	HALL OF FAME BANQUET	127.67	0.00	0.00	0.00	0.00	127.67	3,220.00	(3,092.33)
300-9215	HURON VOCAL MUSIC PROGRAM	25,195.79	0.00	0.00	0.00	0.00	25,195.79	0.00	25,195.79
300-9220	BIDDY BOYS BASKETBALL	4,086.40	0.00	0.00	0.00	0.00	4,086.40	1,770.00	2,316.40
300-9221	BIDDY BASEBALL	4.10	180.00	180.00	0.00	0.00	184.10	0.00	184.10
300-9222	BIDDY BOYS GOLF	1,094.99	0.00	0.00	0.00	0.00	1,094.99	0.00	1,094.99
300-9223	BIDDY TRACK (BOYS AND GIRLS)	4,352.58	0.00	0.00	0.00	0.00	4,352.58	(152.00)	4,504.58
300-9224	BIDDY BOYS SOCCER	7,578.02	0.00	0.00	0.00	0.00	7,578.02	0.00	7,578.02
300-9225	BIDDY CHEERLEADING	5,577.18	0.00	3,156.51	4,249.20	4,249.20	4,484.49	0.00	4,484.49
300-9226	BIDDY CROSS COUNTRY	18,114.15	650.00	9,772.82	1,368.00	1,791.00	26,095.97	4,795.00	21,300.97
300-9227	BIDDY FOOTBALL	9,324.02	0.00	13,520.25	1,231.00	4,179.92	18,664.35	4,170.00	14,494.35
300-9228	BIDDY GIRLS GOLF	0.00	0.00	2,000.00	70.00	375.91	1,624.09	60.00	1,564.09
300-9229	BIDDY GIRLS SOCCER	2,124.25	0.00	0.00	241.44	653.44	1,470.81	1,000.00	470.81

## **Cash Summary Report**

Full Account Code	Description	Initial Cash	MTD Received	FYTD Received	MTD Expended	FYTD Expended	Fund Balance	Encumbrance 1	Unencumbered Balance
300-9230	BIDDY GIRLS BASKETBALL	\$ 8,822.22	\$ 1,750.00	\$ 1,750.00	\$ 943.52	\$ 943.52	\$ 9,628.70	\$ 0.00	\$ 9,628.70
300-9232	BIDDY GIRLS TENNIS	1,031.20	500.00	500.00	0.00	0.00	1,531.20	0.00	1,531.20
300-9233	BIDDY SOFTBALL	5,175.23	0.00	0.00	0.00	0.00	5,175.23	0.00	5,175.23
300-9234	BIDDY SWIMMING	957.03	0.00	0.00	0.00	0.00	957.03	0.00	957.03
300-9235	BIDDY VOLLEYBALL	11,941.59	433.00	5,205.00	686.05	4,644.15	12,502.44	3,136.73	9,365.71
300-9236	BIDDY WRESTLING	4,003.18	0.00	0.00	0.00	0.00	4,003.18	0.00	4,003.18
300-9237	BIDDY BOWLING TEAM	3,731.55	0.00	0.00	0.00	182.66	3,548.89	194.34	3,354.55
300-9238	BIDDY BOYS TENNIS	571.08	0.00	0.00	0.00	0.00	571.08	0.00	571.08
300-9250	BIDDY - OTHER SCHOOL ACTIVIIES	0.00	0.00	0.00	0.00	0.00	0.00	0.00	0.00
401-9021	AUXILIARY SERVICES	0.00	0.00	0.00	0.00	0.00	0.00	0.00	0.00
401-9219	ST PETER AUXILIARY FY18-FY19	2,101.36	0.00	0.00	0.00	0.00	2,101.36	0.00	2,101.36
401-9221	ST PETER AUXILIARY FY20 - FY21	29,217.26	40.00	27,811.04	7,090.82	16,757.81	40,270.49	27,466.78	12,803.71
439-9019	PUBLIC SCHOOL PRESCHOOL GRANT FY19	0.00	0.00	0.00	0.00	0.00	0.00	0.00	0.00
439-9020	PUBLIC SCHOOL PRESCHOOL GRANT FY20	0.00	0.00	661.54	0.00	661.54	0.00	0.00	0.00
439-9021	PUBLIC SCHOOL PRESCHOOL GRANT FY20	0.00	0.00	0.00	7,338.58	7,338.58	(7,338.58)	0.00	(7,338.58)
451-9020	PUBLIC SCHOOLS CONNECTIVITY	0.00	0.00	0.00	0.00	0.00	0.00	0.00	0.00
451-9021	PUBLIC SCHOOLS CONNECTIVITY	0.00	0.00	0.00	0.00	0.00	0.00	0.00	0.00
467-9020	STUDENT WELLNESS & SUPPORT RESTRICTED FUNDS	145,648.89	0.00	0.00	28,871.75	34,927.04	110,721.85	28,992.41	81,729.44
499-9019	SCHOOL SAFETY GRANT 2019	0.00	0.00	0.00	0.00	0.00	0.00	0.00	0.00
499-9020	MISCELLANEOUS STATE GRANT FUND	3,485.40	0.00	0.00	0.00	0.00	3,485.40	0.00	3,485.40
507-9021	ESSER	0.00	0.00	0.00	2,627.69	2,627.69	(2,627.69)	73,500.00	(76, 127.69)
510-9021	CORONA RELIEF FUND	0.00	1,298.80	1,298.80	28,571.44	29,870.24	(28,571.44)	7,646.56	(36,218.00)
510-9121	BROADBAND OHIO CONNECTIVITY GRANT	0.00	0.00	0.00	0.00	0.00	0.00	0.00	0.00
516-9019	IDEA-B 2019 SPECIAL EDUCATION	0.00	0.00	0.00	0.00	0.00	0.00	0.00	0.00
516-9020	IDEA-B 2020 SPECIAL EDUCATION	0.00	13,044.70	57,131.75	0.00	57,131.75	0.00	0.00	0.00
516-9021	IDEA-B 2021 SPECIAL EDUCATION	0.00	0.00	0.00	16,423.13	25,856.51	(25,856.51)	0.00	(25,856.51)
516-9219	2019 6B IDEA RESTORATION GRANT	0.00	0.00	0.00	0.00	0.00	0.00	0.00	0.00
572-9019	TITLE I 2019 IMPROVING BASIC PROGRAMS	0.00	0.00	0.00	0.00	0.00	0.00	0.00	0.00
572-9020	TITLE I 2020 IMPROVING BASIC PROGRAMS	0.00	10,292.73	29,426.62	0.00	29,426.62	0.00	0.00	0.00
572-9021	TITLE I 2021 IMPROVING BASIC PROGRAMS	0.00	0.00	0.00	18,843.77	18,843.77	(18,843.77)	0.00	(18,843.77)

## **Cash Summary Report**

Full Account Code	Description	Initial Cash	MTD Received	FYTD Received	MTD Expended	FYTD Expended	Fund Balance	Encumbrance	Unencumbered Balance
572-9220	TITLE I DISADVANTAGED CHILDREN	\$ 0.00	\$ 0.00	\$ 0.00	\$ 0.00	\$ 0.00	\$ 0.00	\$ 0.00	\$ 0.00
587-9019	IDEA 2019 EARLY CHILDHOOD SPECIAL EDUCATION	0.00	0.00	0.00	0.00	0.00	0.00	0.00	0.00
587-9020	IDEA 2020 EARLY CHILDHOOD SPECIAL EDUCATION	0.00	0.00	0.00	0.00	0.00	0.00	0.00	0.00
587-9021	IDEA 2021 EARLY CHILDHOOD SPECIAL EDUCATION	0.00	0.00	0.00	8,358.58	8,358.58	(8,358.58)	0.00	(8,358.58)
590-9019	TITLE IIA 2019 IMPROVING TEACHER QUALITY	0.00	0.00	0.00	0.00	0.00	0.00	0.00	0.00
590-9020	IMPROVING TEACHER QUALITY	0.00	0.00	3,167.10	0.00	3,167.10	0.00	0.00	0.00
590-9021	IMPROVING TEACHER QUALITY	0.00	0.00	0.00	600.00	600.00	(600.00)	1,200.00	(1,800.00)
599-9019	TITLE IV 2019 STUDENT SUPPORT/ACA ENRICHMENT	0.00	0.00	0.00	0.00	0.00	0.00	0.00	0.00
599-9020	MISCELLANEOUS FED. GRANT FUND	0.00	0.00	940.13	0.00	940.13	0.00	0.00	0.00
599-9021	MISCELLANEOUS FED. GRANT FUND	0.00	0.00	0.00	791.72	791.72	(791.72)	0.00	(791.72)

**Grand Total** 

**\$ 5,427,057.00 \$ 1,066,613.18 \$ 6,729,272.05 \$ 1,594,250.79 \$ 4,741,941.17 \$ 7,414,387.88 \$ 3,406,349.12 \$ 4,008,038.76** 



## **Huron City School District**

#### Federal Programs Summary FY2021

Program Name:	Fund/SCC	<b>Initial Allocation:</b>	<b>Total Revenues:</b>	<b>Total Expenses:</b>	Cash Balance:	<b>Encumbrances:</b>	Remaining Balance:
Title I - Improving Basic Programs	572.9021	\$232,010.93	\$0.00	\$18,843.72	-\$18,843.72	\$0.00	\$213,167.21
Title IIA - Supporting Effective Instruction	590.9021	\$13,853.06	\$0.00	\$600.00	-\$600.00	\$1,200.00	\$12,053.06
Title IV - Student Support and Academic Enrichment	599.9021	\$17,507.67	\$0.00	\$1,134.81	-\$1,134.81	\$0.00	\$16,372.86
IDEA-B - Special Education	516.9021	\$310,186.69	\$0.00	\$35,009.01	-\$35,009.01	\$0.00	\$275,177.68
IDEA Early Childhood Special Education	587.9021	\$9,198.52	\$0.00	\$9,047.22	-\$9,047.22	\$0.00	\$151.30
ESSER	507.9021	\$193,663.50	\$2,627.69	\$2,627.69	\$0.00	\$73,500.00	\$117,535.81
Student Wellness	467.9020	\$488,016.72	\$317,858.89	\$6,055.29	\$311,803.60	\$28,992.41	\$452,969.02
State CARES	510.9021	\$60,797.00	\$1,298.80	\$1,298.80	\$0.00	\$4,645.56	\$54,852.64
Early Childhood Education - State	439.9021	\$64,000.00	\$7,338.58	\$7,338.58	\$0.00	\$0.00	\$56,661.42
Totals:		\$1,389,234.09	\$329,123.96	\$81,955.12	\$247,168.84	\$108,337.97	\$1,198,941.00

Activity through September 30, 2020

Start Date: 09/01/2020 End Date: 09/30/2020

## HURON CITY SCHOOL DISTRICT

Amount	ate Void Date	Reconcile Da	Vendor # Status	Name	Date	Check Number Type	Reference Number Ch
\$ 293.67	9/3/2020		900040 VOID	GORDON FOOD SERVICE INC	9/3/2020	0 ACCOUNTS_PAYA BLE	20509
102.84	9/16/2020		900040 VOID	GORDON FOOD SERVICE INC	9/16/2020	0 ACCOUNTS_PAYA BLE	20582
102.84	9/21/2020		900040 VOID	GORDON FOOD SERVICE INC	9/21/2020	0 ACCOUNTS_PAYA BLE	20617
5,600.06		9/14/2020	900040 RECONCILED	GORDON FOOD SERVICE INC	9/2/2020	6545 ACCOUNTS_PAYA BLE	20551
5,880.43		9/14/2020	900039 RECONCILED	CAPITAL ONE PUBLIC FUNDING LLC	9/14/2020	6546 ACCOUNTS_PAYA BLE	20555
1,132.58		9/14/2020	900028 RECONCILED	VISION SERVICE PLAN	9/14/2020	6547 ACCOUNTS_PAYA BLE	20554
732.50		9/14/2020	900006 RECONCILED	OHIO SCHOOLS COUNCIL	9/14/2020	6548 ACCOUNTS_PAYA BLE	20553
358,137.88		9/14/2020	RECONCILED	HURON CITY SCHOOL DISTRICT	9/11/2020	6549 PAYROLL	20527
4,845.09		9/14/2020	900011 RECONCILED	HURON CITY SCHOOLS FOR MEDICAR	9/11/2020	6550 ACCOUNTS_PAYA BLE	20556
154,591.42		9/14/2020	900009 RECONCILED	HURON EMPLOYEE INSURANCE	9/14/2020	6551 ACCOUNTS_PAYA BLE	20552
3,892.64		9/28/2020	900040 RECONCILED	GORDON FOOD SERVICE INC	9/11/2020	6552 ACCOUNTS_PAYA BLE	20714
15.08		9/28/2020	900023 RECONCILED	SCHOOL EMPLOYEES RETIREMENT	9/17/2020	6553 ACCOUNTS_PAYA BLE	20691
438.43		9/28/2020	900040 RECONCILED	GORDON FOOD SERVICE INC	9/11/2020	6555 ACCOUNTS_PAYA BLE	20715
93,857.14		9/25/2020	RECONCILED	HURON CITY SCHOOL DISTRICT	9/18/2020	6556 PAYROLL	20620
350,537.59		9/25/2020	RECONCILED	HURON CITY SCHOOL DISTRICT	9/25/2020	6557 PAYROLL	20686
6,068.37		9/25/2020	900011 RECONCILED	HURON CITY SCHOOLS FOR MEDICAR	9/25/2020	6558 ACCOUNTS_PAYA BLE	20688
15.08		9/28/2020	900023 RECONCILED	SCHOOL EMPLOYEES RETIREMENT	9/24/2020	6559 ACCOUNTS_PAYA BLE	20692
5,945.28		9/28/2020	900013 RECONCILED	AMERICAN FIDELITY ASSURANCE CO	9/28/2020	6560 ACCOUNTS_PAYA BLE	20693
88,528.00		9/25/2020	900001 RECONCILED	STATE TEACHERS RETIREMENT	9/25/2020	6561 ACCOUNTS_PAYA BLE	20687

Start Date: 09/01/2020 End Date: 09/30/2020

Amount	ate Void Date	Reconcile Da	/endor # Status	Name	Date	Check Number Type	Reference Number
\$ 24,962.00		9/25/2020	19247 RECONCILED	SERS	9/25/2020	6562 ACCOUNTS_PAYA	20689
6,957.88		9/28/2020	900040 RECONCILED	GORDON FOOD SERVICE INC	9/28/2020	BLE 6563 ACCOUNTS_PAYA BLE	20716
123.67		9/30/2020	900040 RECONCILED	GORDON FOOD SERVICE INC	9/30/2020	6564 ACCOUNTS_PAYA BLE	20717
33.35		9/30/2020	900023 RECONCILED	SCHOOL EMPLOYEES RETIREMENT	9/30/2020	6565 ACCOUNTS_PAYA BLE	20718
116,637.25		9/30/2020	301415 RECONCILED	HARTUNG TITLE AGENCY INC	9/30/2020	6566 ACCOUNTS_PAYA BLE	20734
748.65		9/30/2020	900028 RECONCILED	VISION SERVICE PLAN	9/10/2020	6567 ACCOUNTS_PAYA BLE	20740
1,227.78		9/30/2020	302029 RECONCILED	REPUBLIC SERVICES #263	9/3/2020	106702 ACCOUNTS_PAYA BLE	20504
1,000.00		9/30/2020	6013 RECONCILED	BOWLING GREEN STATE UNIVERSITY	9/3/2020	106703 ACCOUNTS_PAYA BLE	20499
290.04		9/30/2020	3120 RECONCILED	CDW GOVERNMENT INC	9/3/2020	106704 ACCOUNTS_PAYA BLE	20503
1,914.32		9/30/2020	302858 RECONCILED	CENTURYLINK	9/3/2020	106705 ACCOUNTS_PAYA BLE	20508
696.00		9/30/2020	3442 RECONCILED	CHEMICAL SERVICE & SUPPLIES	9/3/2020	106706 ACCOUNTS_PAYA BLE	20518
1,122.00		9/30/2020	302772 RECONCILED	CRISIS PREVENTION INSTITUTE,	9/3/2020	106707 ACCOUNTS_PAYA BLE	20514
13.80		9/30/2020	6169 RECONCILED	DANA FANTOZZ- SKAVNAK	9/3/2020	106708 ACCOUNTS_PAYA BLE	20510
141.65		9/30/2020	301700 RECONCILED	GENE PTACEK & SON FIRE	9/3/2020	106709 ACCOUNTS_PAYA BLE	20500
100.00		9/30/2020	302648 RECONCILED	GREATER CLEVELAND SCHOOL	9/3/2020	106710 ACCOUNTS_PAYA BLE	20513
11.50		9/30/2020	14002 RECONCILED	VICTORIA J MEADOWS	9/3/2020	106711 ACCOUNTS_PAYA BLE	20511
46.95		9/30/2020	302196 RECONCILED	MEDCO SPORTS MEDICINE	9/3/2020	106712 ACCOUNTS_PAYA BLE	20502
13.80			13042 OUTSTANDING	STEVEN MYERS	9/3/2020	106713 ACCOUNTS_PAYA BLE	20519
225.00		9/30/2020	14031 RECONCILED	NORWALK HIGH SCHOOL	9/3/2020	106714 ACCOUNTS_PAYA BLE	20515
150.00	9/16/2020		16054 VOID	PERKINS HIGH SCHOOL/ATHLETI C	9/3/2020	106715 ACCOUNTS_PAYA BLE	20517
4,964.00		9/30/2020	18198 RECONCILED	RENAISSANCE	9/3/2020	106716 ACCOUNTS_PAYA	20498

Start Date: 09/01/2020 End Date: 09/30/2020

## HURON CITY SCHOOL DISTRICT

Reference Number Chec	k Number Type Date	Name	Vendor # Status	Reconcile Date Void Date	Amount
20501	BLE 106717 ACCOUNTS PAYA 9/3/2020	LEARNING INC RIDDELL/ ALL	1064 RECONCILED	9/30/2020	\$ 203.03
	BLE	AMERICAN SPORTS			
20506	106718 ACCOUNTS_PAYA 9/3/2020 BLE	SCHOOL SPECIALTY INC	19910 RECONCILED	9/30/2020	72.46
20505	106719 ACCOUNTS_PAYA 9/3/2020 BLE	STAPLES ADVANTAGE	19987 RECONCILED	9/30/2020	109.52
20507	106720 ACCOUNTS_PAYA 9/3/2020 BLE	TIERNEY BROTHERS, INC.	302105 RECONCILED	9/30/2020	4,576.00
20512	106721 ACCOUNTS_PAYA 9/3/2020 BLE	VINSON GROUP, LLC	303174 RECONCILED	9/30/2020	6,633.34
20516	106722 ACCOUNTS_PAYA 9/3/2020 BLE	WHITE HOUSE ARTESIAN SPRINGS	23058 RECONCILED	9/30/2020	26.50
20522	106723 ACCOUNTS_PAYA 9/3/2020 BLE	HURON ACE HARDWARE	3213 RECONCILED	9/30/2020	22.42
20525	106724 ACCOUNTS_PAYA 9/3/2020 BLE	ELIZABETH KLUDING	10010 RECONCILED	9/30/2020	200.00
20523	106725 ACCOUNTS_PAYA 9/3/2020 BLE	GENE PTACEK & SON FIRE	301700 RECONCILED	9/30/2020	243.15
20520	106726 ACCOUNTS_PAYA 9/3/2020 BLE	HPC	302162 OUTSTANDING		875.00
20524	106727 ACCOUNTS_PAYA 9/3/2020 BLE	FRONTIER COMMUNICATIO NS	302264 RECONCILED	9/30/2020	117.12
20521	106728 ACCOUNTS_PAYA 9/3/2020 BLE	SONOVA USA INC	302551 RECONCILED	9/30/2020	104.99
20526	106729 ACCOUNTS_PAYA  9/3/2020 BLE	EQUIPAARTS	302965 RECONCILED	9/30/2020	1,237.95
20528	106730 REFUND 9/10/2020	JENNIFER KLINGER	303399 OUTSTANDING		20.00
20533	106731 ACCOUNTS_PAYA 9/11/2020 BLE	BUCKEYE BROADBAND, INC	303008 RECONCILED	9/30/2020	85.55
20547	106732 ACCOUNTS_PAYA 9/11/2020 BLE	CARDINAL BUS SALES	3418 RECONCILED	9/30/2020	172.30
20541	106733 ACCOUNTS_PAYA 9/11/2020 BLE	COMDOC INC	302968 RECONCILED	9/30/2020	5,727.69
20529	106734 ACCOUNTS_PAYA 9/11/2020 BLE	Educators Preferred Corporation	303397 RECONCILED	9/30/2020	5,000.00
20537	106735 ACCOUNTS_PAYA 9/11/2020 BLE	SOCCER.COM	301142 RECONCILED	9/30/2020	415.00
20546	106736 ACCOUNTS_PAYA 9/11/2020 BLE	FOLLETT SCHOOL SOLUTIONS INC	6003 RECONCILED	9/30/2020	38.75
20545	106737 ACCOUNTS_PAYA 9/11/2020 BLE	HAMMER- HUBER'S INC	302107 RECONCILED	9/30/2020	129.95

Start Date: 09/01/2020 End Date: 09/30/2020

Reference Number	Check Number Type	Date	Name	Vendor # Status	Reconcile Date	Void Date Amount
20540	106738 ACCOUNTS_PAYA 9/1 BLE	11/2020	HURON ACE HARDWARE	3213 RECONCILED	9/30/2020	\$ 31.80
20530	106739 ACCOUNTS_PAYA 9/1 BLE	11/2020	LORIS PRINTING & PARTY CENTER	12387 RECONCILED	9/30/2020	398.32
20532	106740 ACCOUNTS_PAYA 9/1 BLE	11/2020	LOWE'S COMPANIES INC	12478 RECONCILED	9/30/2020	162.54
20535	106741 ACCOUNTS_PAYA 9/1 BLE	11/2020	LUCKY STONE PROMOTIONS, LTD	303036 RECONCILED	9/30/2020	2,674.00
20543	106742 ACCOUNTS_PAYA 9/1 BLE	11/2020	OHIO EDISON COMPANY	15004 RECONCILED	9/30/2020	136.12
20536	106743 ACCOUNTS_PAYA 9/1 BLE	11/2020	RACHEL WIXEY AND ASSOCIATES LLC	302958 RECONCILED	9/30/2020	277.90
20539	106744 ACCOUNTS_PAYA 9/1 BLE	11/2020	SIESEL DISTIBUTING, LLC	303309 RECONCILED	9/30/2020	1,805.00
20534	106745 ACCOUNTS_PAYA 9/1 BLE	11/2020	TEAM SPORTS INC	301862 RECONCILED	9/30/2020	1,782.80
20542	106746 ACCOUNTS_PAYA 9/1 BLE	11/2020	TREASURER STATE OF OHIO	20531 RECONCILED	9/14/2020	334.25
20538	106747 ACCOUNTS_PAYA 9/1 BLE	11/2020	VERMILION LOCAL SCHOOLS	22008 RECONCILED	9/30/2020	150.00
20544	106748 ACCOUNTS_PAYA 9/1 BLE	11/2020	JEANINE WASCOVICH	303398 OUTSTANDING		75.00
20531	106749 ACCOUNTS_PAYA 9/1 BLE	11/2020	WHITE HOUSE ARTESIAN SPRINGS	23058 RECONCILED	9/30/2020	132.00
20549	106750 ACCOUNTS_PAYA 9/1 BLE	11/2020	BAY AREA GAS CONSORTIUM	2529 RECONCILED	9/30/2020	3,732.79
20548	106751 ACCOUNTS_PAYA 9/1 BLE	11/2020	TELESYSTEM	301007 RECONCILED	9/30/2020	923.42
20550	106752 REFUND 9/1	14/2020	COLLEGE BOARD	300057 RECONCILED	9/30/2020	8,540.00
20559	106753 ACCOUNTS_PAYA 9/1 BLE	16/2020	ACADEMIC PLANNERS PLUS	302363 RECONCILED	9/30/2020	1,000.40
20560	106754 ACCOUNTS_PAYA 9/1 BLE	16/2020	AMERICAN HOME ELEVATOR CO INC	1314 RECONCILED	9/30/2020	825.00
20588	106755 ACCOUNTS_PAYA 9/1 BLE	16/2020	BETSCHMAN SECURITY INC	300759 RECONCILED	9/30/2020	28.00
20571	106756 ACCOUNTS_PAYA 9/1 BLE	16/2020	BREWER- GARRETT	302975 RECONCILED	9/30/2020	2,000.60
20576	106757 ACCOUNTS_PAYA 9/1 BLE	16/2020	BROWN SUPPLY COMPANY	2380 RECONCILED	9/30/2020	44.40
20567	106758 ACCOUNTS_PAYA 9/1 BLE	16/2020	CAPITAL ONE COMMERCIAL	302854 RECONCILED	9/30/2020	518.40
20578	106759 ACCOUNTS_PAYA 9/1 BLE	16/2020	CARDINAL BUS SALES	3418 RECONCILED	9/30/2020	190.07

Start Date: 09/01/2020 End Date: 09/30/2020

Reference Number	Check Number Type Date	Name	Vendor # Status	Reconcile Date Void Date	Amount
20593	106760 ACCOUNTS_PAYA 9/16/2020 BLE	CENGAGE LEARNING	301822 RECONCILED	9/30/2020	\$ 135.20
20574	106761 ACCOUNTS_PAYA 9/16/2020 BLE	CINTAS CORPORATION LOC. 318	3492 RECONCILED	9/23/2020	32.11
20565	106762 ACCOUNTS_PAYA  9/16/2020 BLE	CITY OF HURON	8376 RECONCILED	9/30/2020	9,007.59
20572	106763 ACCOUNTS_PAYA 9/16/2020 BLE	COMDOC INC	302968 RECONCILED	9/30/2020	1,094.95
20587	106764 ACCOUNTS_PAYA  9/16/2020 BLE	EDGENUITY INC	302948 RECONCILED	9/30/2020	9,500.00
20586	106765 ACCOUNTS_PAYA  9/16/2020 BLE	EXPANDING EXPRESSION LLC	302798 OUTSTANDING		273.90
20580	106766 ACCOUNTS_PAYA 9/16/2020 BLE	FRANKLIN SANITATION LLC	6010 RECONCILED	9/30/2020	700.00
20584	106767 ACCOUNTS_PAYA 9/16/2020 BLE	FREMONT ROSS HIGH SCHOOL	6120 OUTSTANDING		125.00
20591	106768 ACCOUNTS_PAYA 9/16/2020 BLE	FRIENDS OFFICE	302682 RECONCILED	9/30/2020	950.82
20575	106769 ACCOUNTS_PAYA 9/16/2020 BLE	GALLOPADE INTERNATIONAL INC	303189 RECONCILED	9/30/2020	548.90
20590	106770 ACCOUNTS_PAYA 9/16/2020 BLE	GILBERT HEATING & AIR CONDITIONING INC	303242 RECONCILED	9/30/2020	288.39
20596	106771 ACCOUNTS_PAYA  9/16/2020 BLE	GRAINGER	7061 RECONCILED	9/30/2020	736.06
20557	106772 ACCOUNTS_PAYA 9/16/2020 BLE	HUDL	302600 RECONCILED	9/30/2020	3,000.00
20562	106773 ACCOUNTS_PAYA  9/16/2020 BLE	IXL LEARNING	302514 RECONCILED	9/30/2020	475.00
20589	106774 ACCOUNTS_PAYA 9/16/2020 BLE	LORIS PRINTING & PARTY CENTER	12387 RECONCILED	9/30/2020	26.00
20564	106775 ACCOUNTS_PAYA  9/16/2020 BLE	MCGRAW-HILL EDUCATION	301729 RECONCILED	9/30/2020	758.88
20585	106776 ACCOUNTS_PAYA 9/16/2020 BLE	MEDINA COUNTY SCHOOLS ESC	13289 RECONCILED	9/30/2020	325.00
20598	106777 ACCOUNTS_PAYA 9/16/2020 BLE	NORTH POINT EDUCATIONAL	5011 RECONCILED	9/30/2020	498.00
20581	106778 ACCOUNTS_PAYA 9/16/2020 BLE	OHIO EDISON COMPANY	15005 RECONCILED	9/30/2020	14,620.01
20566	106779 ACCOUNTS_PAYA 9/16/2020 BLE	OHIO EDISON COMPANY	15004 RECONCILED	9/30/2020	2,053.73
20579	106780 ACCOUNTS_PAYA 9/16/2020 BLE	POINT SPRING & DRIVESHAFT CO	16633 RECONCILED	9/30/2020	224.28
20568	106781 ACCOUNTS_PAYA 9/16/2020 BLE	RACHEL WIXEY AND ASSOCIATES	302958 RECONCILED	9/30/2020	1,645.91

Start Date: 09/01/2020 End Date: 09/30/2020

Reference Number Ch	eck Number Type Date	Name	Vendor # Status	Reconcile Date Void Date	Amount
		LLC			
20561	106782 ACCOUNTS_PAYA 9/16/2020 BLE	SAM'S CLUB / SYCRONY BANK	19979 RECONCILED	9/30/2020	\$ 303.70
20569	106783 ACCOUNTS_PAYA 9/16/2020 BLE	SCHOOL SPECIALTY INC	19910 RECONCILED	9/30/2020	316.44
20595	106784 ACCOUNTS_PAYA 9/16/2020 BLE	SHIFFLER EQUIPMENT SALES INC	19036 RECONCILED	9/30/2020	19.74
20597	106785 ACCOUNTS_PAYA 9/16/2020 BLE	TERPCO INC	303332 RECONCILED	9/30/2020	115.68
20573	106786 ACCOUNTS_PAYA 9/16/2020 BLE	TIFFIN COLUMBIAN HIGH SCHOOL	20030 OUTSTANDING		250.00
20594	106787 ACCOUNTS_PAYA 9/16/2020 BLE	VASU COMMUNICATIO NS INC	7155 RECONCILED	9/30/2020	641.21
20592	106788 ACCOUNTS_PAYA  9/16/2020 BLE	VERIZON WIRELESS	22010 RECONCILED	9/30/2020	534.24
20577	106789 ACCOUNTS_PAYA 9/16/2020 BLE	WHITE HOUSE ARTESIAN SPRINGS	23058 RECONCILED	9/30/2020	24.50
20563	106790 ACCOUNTS_PAYA 9/16/2020 BLE	WILLIAM H SADLIER INC	19662 RECONCILED	9/30/2020	173.88
20558	106791 ACCOUNTS_PAYA 9/16/2020 BLE	WILSON LANGUAGE TRAINING	301983 RECONCILED	9/30/2020	99.70
20583	106792 ACCOUNTS_PAYA 9/16/2020 BLE	WOLFF BROTHERS SUPPLY INC	23018 RECONCILED	9/30/2020	117.00
20570	106793 ACCOUNTS_PAYA 9/16/2020 BLE	WOODBURN PRESS	301676 RECONCILED	9/30/2020	357.08
20599	106794 ACCOUNTS_PAYA 9/16/2020 BLE	WORKS INTERNATIONAL	302199 RECONCILED	9/30/2020	3,705.00
20600	106795 ACCOUNTS_PAYA 9/2/2020 BLE	AMERICAN EXPRESS	300290 RECONCILED	9/17/2020	3,581.91
20601	106796 ACCOUNTS_PAYA 9/2/2020 BLE	AMERICAN EXPRESS	300634 RECONCILED	9/17/2020	6,128.54
20602	106797 ACCOUNTS_PAYA 9/21/2020 BLE	NCOSSCA	301709 OUTSTANDING		120.00
20604	106798 ACCOUNTS_PAYA 9/21/2020 BLE	CINTAS CORPORATION LOC. 318	3492 RECONCILED	9/30/2020	526.97
20618	106799 ACCOUNTS_PAYA 9/21/2020 BLE	ESC OF LORAIN COUNTY	6035 RECONCILED	9/30/2020	710.56
20611	106800 ACCOUNTS_PAYA 9/21/2020 BLE	EDUCATIONAL SERVICE CENTER OF	303213 RECONCILED	9/30/2020	9,093.00
20607	106801 ACCOUNTS_PAYA 9/21/2020	FIRELANDS	6045 RECONCILED	9/30/2020	215.60

Start Date: 09/01/2020 End Date: 09/30/2020

## HURON CITY SCHOOL DISTRICT

Reference Number Che	ck Number Type Date	Name	Vendor # Status	Reconcile Date Void Date	Amount
	BLE	REGIONAL MED CTR			
20612	106802 ACCOUNTS_PAYA 9/21/2020 BLE	FRIENDS OFFICE	302682 RECONCILED	9/30/2020	\$ 21.50
20606	106803 ACCOUNTS_PAYA 9/21/2020 BLE	GILBERT HEATING & AIR CONDITIONING INC	303242 RECONCILED	9/30/2020	782.37
20609	106804 ACCOUNTS_PAYA 9/21/2020 BLE	KURTZ BROS	302867 RECONCILED	9/30/2020	142.48
20615	106805 ACCOUNTS_PAYA 9/21/2020 BLE	MILLCRAFT PAPER COMPANY	301752 RECONCILED	9/30/2020	1,435.50
20619	106806 ACCOUNTS_PAYA 9/21/2020 BLE	NORTH POINT EDUCATIONAL	5011 RECONCILED	9/30/2020	335.00
20614	106807 ACCOUNTS_PAYA 9/21/2020 BLE	ORIENTAL TRADING CO INC	15403 RECONCILED	9/30/2020	77.05
20605	106808 ACCOUNTS_PAYA 9/21/2020 BLE	SAN BAY COMPANY	19005 RECONCILED	9/30/2020	5,144.57
20616	106809 ACCOUNTS_PAYA 9/21/2020 BLE	SANDUSKY REGISTER	19014 RECONCILED	9/30/2020	35.20
20603	106810 ACCOUNTS_PAYA 9/21/2020 BLE	SCHOOL SPECIALTY	302255 RECONCILED	9/30/2020	1,495.00
20613	106811 ACCOUNTS_PAYA 9/21/2020 BLE	SCHOOL SPECIALTY INC	19910 RECONCILED	9/30/2020	221.35
20610	106812 ACCOUNTS_PAYA 9/21/2020 BLE	STAPLES ADVANTAGE	19987 OUTSTANDING		98.34
20608	106813 ACCOUNTS_PAYA 9/21/2020 BLE	TOFT DAIRY INC	600014 RECONCILED	9/30/2020	1,100.78
20629	106814 ACCOUNTS_PAYA 9/23/2020 BLE	BARNES NURSERY INC	2004 OUTSTANDING		132.80
20642	106815 ACCOUNTS_PAYA 9/23/2020 BLE	HURON ACE HARDWARE	3213 RECONCILED	9/30/2020	4.99
20637	106816 ACCOUNTS_PAYA 9/23/2020 BLE	COLUMBIA GAS OF OHIO	3249 RECONCILED	9/30/2020	1,013.29
20628	106817 ACCOUNTS_PAYA 9/23/2020 BLE	CARDINAL BUS SALES	3418 RECONCILED	9/30/2020	483.61
20630	106818 ACCOUNTS_PAYA 9/23/2020 BLE	CINTAS CORPORATION LOC. 318	3492 RECONCILED	9/30/2020	64.22
20633	106819 ACCOUNTS_PAYA 9/23/2020 BLE	DOMINO'S PIZZA INC #2265	4090 RECONCILED	9/30/2020	70.56
20635	106820 ACCOUNTS_PAYA 9/23/2020 BLE	NORTH POINT EDUCATIONAL	5011 RECONCILED	9/30/2020	108,908.70
20634	106821 ACCOUNTS_PAYA 9/23/2020 BLE	ERIE COUNTY	5083 RECONCILED	9/30/2020	1,244.51
20623	106822 ACCOUNTS_PAYA 9/23/2020 BLE	FOLLETT SCHOOL SOLUTIONS INC	6003 OUTSTANDING		172.86

Start Date: 09/01/2020 End Date: 09/30/2020

## HURON CITY SCHOOL DISTRICT

Reference Number	Check Number Type	Date Name	Vendor # Status	Reconcile Date Void Date	Amount
20641	106823 ACCOUNTS_PAYA 9/23 BLE	/2020 CORNELL'S FOODS INC	8261 RECONCILED	9/30/2020	\$ 21.51
20639	106824 ACCOUNTS_PAYA 9/23 BLE		13491 OUTSTANDING		600.00
20622	106825 ACCOUNTS_PAYA 9/23 BLE		19005 RECONCILED	9/30/2020	857.43
20636	106826 ACCOUNTS_PAYA 9/23 BLE		22058 RECONCILED	9/30/2020	4,249.20
20621	106827 ACCOUNTS_PAYA 9/23 BLE		301752 RECONCILED	9/30/2020	2,296.80
20638	106828 ACCOUNTS_PAYA 9/23 BLE		302095 RECONCILED	9/30/2020	1,110.00
20632	106829 ACCOUNTS_PAYA 9/23 BLE		302211 OUTSTANDING		70.00
20631	106830 ACCOUNTS_PAYA 9/23 BLE		302514 OUTSTANDING		3,250.00
20626	106831 ACCOUNTS_PAYA 9/23 BLE	7/2020 RACHEL WIXEY AND ASSOCIATES LLC	302958 RECONCILED	9/30/2020	756.71
20640	106832 ACCOUNTS_PAYA 9/23 BLE	/2020 ArchiveSocial	303255 RECONCILED	9/30/2020	4,788.00
20625	106833 ACCOUNTS_PAYA 9/23 BLE	STATE OF OHIO	303335 OUTSTANDING		70.00
20627	106834 ACCOUNTS_PAYA 9/23 BLE	/2020 JEANINE WASCOVICH	303398 OUTSTANDING		49.00
20624	106835 ACCOUNTS_PAYA 9/23 BLE		600014 RECONCILED	9/30/2020	429.22
20643	106836 ACCOUNTS_PAYA 9/23 BLE	/2020 VALLEY VIEW GOLF COURSE	302211 OUTSTANDING		125.00
20644	106837 ACCOUNTS_PAYA 9/24 BLE		1356 OUTSTANDING		10.00
20678	106838 ACCOUNTS_PAYA 9/24 BLE	/2020 MELISSA ALLEN	302813 OUTSTANDING		10.00
20663	106839 ACCOUNTS_PAYA 9/24 BLE	./2020 DIANE BERRYHILL	23209 OUTSTANDING		10.00
20681	106840 ACCOUNTS_PAYA 9/24 BLE		2581 OUTSTANDING		10.00
20679	106841 ACCOUNTS_PAYA 9/24 BLE	./2020 RACHEL DUFRESNE	303400 OUTSTANDING		10.00
20674	106842 ACCOUNTS_PAYA 9/24 BLE		6169 RECONCILED	9/30/2020	10.00
20645	106843 ACCOUNTS_PAYA 9/24 BLE		15344 OUTSTANDING		10.00
20656	106844 ACCOUNTS_PAYA 9/24 BLE		302884 OUTSTANDING		10.00
20658	106845 ACCOUNTS_PAYA 9/24 BLE	FRAUSTO	6021 OUTSTANDING		20.00

Start Date: 09/01/2020 End Date: 09/30/2020

Amount	Reconcile Date Void Date	Vendor # Status	Name	ımber Type Date	Reference Number Check
\$ 10.00		302227 OUTSTANDING	TRACY HARBAL	106846 ACCOUNTS_PAYA 9/24/2020 BLE	20647
10.00	9/30/2020	303401 RECONCILED	SAMANTHA HASSEN	106847 ACCOUNTS_PAYA 9/24/2020 BLE	20648
10.00		8361 OUTSTANDING	SAMUEL J HOHLER	106848 ACCOUNTS_PAYA 9/24/2020 BLE	20670
20.00	9/30/2020	302356 RECONCILED	LOUISE HOTY	106849 ACCOUNTS_PAYA 9/24/2020 BLE	20672
10.00		302729 OUTSTANDING	MARY JAMES	106850 ACCOUNTS_PAYA 9/24/2020 BLE	20646
10.00		12023 OUTSTANDING	DUSTIN M KASTOR	106851 ACCOUNTS_PAYA 9/24/2020 BLE	20666
10.00		301694 OUTSTANDING	RACHEL KAUFMAN	106852 ACCOUNTS_PAYA 9/24/2020 BLE	20680
10.00		303067 OUTSTANDING	NADINE KEESY	106853 ACCOUNTS_PAYA 9/24/2020 BLE	20669
10.00		303211 OUTSTANDING	JUSTIN KING	106854 ACCOUNTS_PAYA 9/24/2020 BLE	20652
20.00		10010 OUTSTANDING	ELIZABETH KLUDING	106855 ACCOUNTS_PAYA 9/24/2020 BLE	20675
10.00		303315 OUTSTANDING	ELIZABETH KRUPP	106856 ACCOUNTS_PAYA 9/24/2020 BLE	20651
35.00	9/30/2020	12480 RECONCILED	LEAH J LACROSSE	106857 ACCOUNTS_PAYA 9/24/2020 BLE	20659
20.00		300658 OUTSTANDING	KAREN B LAMB	106858 ACCOUNTS_PAYA 9/24/2020 BLE	20650
10.00	9/30/2020	303318 RECONCILED	AMY LAUER	106859 ACCOUNTS_PAYA 9/24/2020 BLE	20684
10.00		303319 OUTSTANDING	STEFANIE LEE	106860 ACCOUNTS_PAYA 9/24/2020 BLE	20676
10.00		302649 OUTSTANDING	MICHAEL LEMPONEN	106861 ACCOUNTS_PAYA 9/24/2020 BLE	20660
10.00		301028 OUTSTANDING	JAMES R MALESKI	106862 ACCOUNTS_PAYA 9/24/2020 BLE	20657
10.00	9/30/2020	12503 RECONCILED	HEATHER L MERCKENS	106863 ACCOUNTS_PAYA 9/24/2020 BLE	20682
10.00		303218 OUTSTANDING	TABETHA RAMEY	106864 ACCOUNTS_PAYA 9/24/2020 BLE	20662
10.00		303320 OUTSTANDING	SARAH RIEDY	106865 ACCOUNTS_PAYA 9/24/2020 BLE	20685
10.00		18170 OUTSTANDING	SHERRY W ROWEN	106866 ACCOUNTS_PAYA 9/24/2020 BLE	20654
10.00	9/30/2020	16011 RECONCILED	DONNA M SADOWSKI	106867 ACCOUNTS_PAYA 9/24/2020 BLE	20661
10.00		19199 OUTSTANDING	STEPHEN B	106868 ACCOUNTS_PAYA 9/24/2020 BLE	20683
10.00		300504 OUTSTANDING	SCHAEFER CORTLAND A SCHOENHERR	106869 ACCOUNTS_PAYA 9/24/2020 BLE	20668

Start Date: 09/01/2020 End Date: 09/30/2020

Amount	Reconcile Date Void Date	Vendor # Status	Name	Date	eck Number Type	Reference Number
\$ 10.00	9/30/2020	300209 RECONCILED	WESLEY B SELLERS	9/24/2020	106870 ACCOUNTS_PAYA BLE	20671
10.00		303177 OUTSTANDING	ERIN SMITH	9/24/2020	106871 ACCOUNTS_PAYA BLE	20667
10.00		19904 OUTSTANDING	SHANNON M SMITH	9/24/2020	106872 ACCOUNTS_PAYA BLE	20653
10.00		303325 OUTSTANDING	ASHLEY TAPP	9/24/2020	106873 ACCOUNTS_PAYA BLE	20673
10.00	9/30/2020	302456 RECONCILED	JESSELYN TAYLOR	9/24/2020	106874 ACCOUNTS_PAYA BLE	20655
10.00		20518 OUTSTANDING	JENNIFER M TELENKO	9/24/2020	106875 ACCOUNTS_PAYA BLE	20649
10.00		302963 OUTSTANDING	CHELSEA TOMSON	9/24/2020	106876 ACCOUNTS_PAYA BLE	20677
20.00		2570 OUTSTANDING	ANGELA L VOGUS	9/24/2020	106877 ACCOUNTS_PAYA BLE	20665
10.00		23260 OUTSTANDING	DONALD D WOOD JR	9/24/2020	106878 ACCOUNTS_PAYA BLE	20664
6.00		303402 OUTSTANDING	LAUREN WALLS	9/25/2020	106879 REFUND	20690
71.47		301756 OUTSTANDING	ANDERSON'S	9/28/2020	106880 ACCOUNTS_PAYA BLE	20708
5,568.21		423 OUTSTANDING	BRICKER & ECKLER, LLP	9/28/2020	106881 ACCOUNTS_PAYA BLE	20698
4.11		8261 OUTSTANDING	CORNELL'S FOODS INC	9/28/2020	106882 ACCOUNTS_PAYA BLE	20707
600.00		303396 OUTSTANDING	CHRISTINE DANHOFF	9/28/2020	106883 ACCOUNTS_PAYA BLE	20706
297.00		303294 OUTSTANDING	GOSTRENGHTS INC	9/28/2020	106884 ACCOUNTS_PAYA BLE	20709
109.95		302107 OUTSTANDING	HAMMER- HUBER'S INC	9/28/2020	106885 ACCOUNTS_PAYA BLE	20702
812.45		9118 OUTSTANDING	INTERSTATE BATTERY SYSTEM NCO	9/28/2020	106886 ACCOUNTS_PAYA BLE	20703
216.65		12387 OUTSTANDING	LORIS PRINTING & PARTY CENTER	9/28/2020	106887 ACCOUNTS_PAYA BLE	20704
9.72		302196 OUTSTANDING	MEDCO SPORTS MEDICINE	9/28/2020	106888 ACCOUNTS_PAYA BLE	20699
120.00		5066 OUTSTANDING	OHIO ASSOCIATION OF	9/28/2020	106889 ACCOUNTS_PAYA BLE	20713
85.00		301417 OUTSTANDING	OHSBCA	9/28/2020	106890 ACCOUNTS_PAYA BLE	20712
74.67		15403 OUTSTANDING	ORIENTAL TRADING CO INC	9/28/2020	106891 ACCOUNTS_PAYA BLE	20701
60.00		15389 OUTSTANDING	OSBA	9/28/2020	106892 ACCOUNTS_PAYA BLE	20696
216.00		16067 OUTSTANDING	PORT CLINTON	9/28/2020	106893 ACCOUNTS_PAYA	20711

Start Date: 09/01/2020 End Date: 09/30/2020

## **HURON CITY SCHOOL DISTRICT**

Reference Number Che	eck Number Type Date	Name	Vendor # Status	Reconcile Date Void Date Amount
20694	BLE 106894 ACCOUNTS_PAYA 9/28/2020 BLE	CITY SCHOOLS RACHEL WIXEY AND ASSOCIATES LLC	302958 OUTSTANDING	\$ 1,097.14
20705	106895 ACCOUNTS_PAYA 9/28/2020 BLE	SAN BAY COMPANY	19005 OUTSTANDING	283.92
20710	106896 ACCOUNTS_PAYA 9/28/2020 BLE	SCHOOL SPECIALTY INC	19910 OUTSTANDING	4.38
20695	106897 ACCOUNTS_PAYA 9/28/2020 BLE	STAPLES ADVANTAGE	19987 OUTSTANDING	101.41
20700	106898 ACCOUNTS_PAYA 9/28/2020 BLE	THUNDERBIRD HILLS GOLF CLUB	20042 OUTSTANDING	155.00
20697	106899 ACCOUNTS_PAYA  9/28/2020 BLE	TOFT DAIRY INC	600014 OUTSTANDING	234.04
20726	106900 ACCOUNTS_PAYA 9/30/2020 BLE	CENTURYLINK	302858 OUTSTANDING	1,885.61
20729	106901 ACCOUNTS_PAYA 9/30/2020 BLE	CINTAS CORPORATION LOC. 318	3492 OUTSTANDING	32.11
20732	106902 ACCOUNTS_PAYA 9/30/2020 BLE	EDISON HIGH SCHOOL/ATHLETI C	5149 OUTSTANDING	240.00
20723	106903 ACCOUNTS_PAYA 9/30/2020 BLE	FREMONT ST JOSEPH CENTRAL	301494 OUTSTANDING	150.00
20720	106904 ACCOUNTS_PAYA 9/30/2020 BLE	MACGILL & CO	13385 OUTSTANDING	461.29
20728	106905 ACCOUNTS_PAYA 9/30/2020 BLE	MAINTENANCE SYSTEMS OF NORTHERN OHIO	303307 VOID	9/30/2020 15,904.00
20724	106906 ACCOUNTS_PAYA 9/30/2020 BLE	NEWS-2-YOU	300775 OUTSTANDING	191.08
20727	106907 ACCOUNTS_PAYA 9/30/2020 BLE	NORTH POINT EDUCATIONAL	5011 OUTSTANDING	467.44
20731	106908 ACCOUNTS_PAYA 9/30/2020 BLE	ORIENTAL TRADING CO INC	15403 OUTSTANDING	31.99
20721	106909 ACCOUNTS_PAYA 9/30/2020 BLE	RIDDELL/ ALL AMERICAN SPORTS	1064 OUTSTANDING	943.52
20719	106910 ACCOUNTS_PAYA 9/30/2020 BLE	SAN BAY COMPANY	19005 OUTSTANDING	857.46
20722	106911 ACCOUNTS_PAYA 9/30/2020 BLE	TOFT DAIRY INC	600014 OUTSTANDING	562.16
20725	106912 ACCOUNTS_PAYA 9/30/2020 BLE	TREE FROG PUBLISHING LLC	303179 OUTSTANDING	1,632.00
20730	106913 ACCOUNTS_PAYA 9/30/2020 BLE	WHITE HOUSE ARTESIAN SPRINGS	23058 OUTSTANDING	13.50

Start Date: 09/01/2020 End Date: 09/30/2020

## **HURON CITY SCHOOL DISTRICT**

Reference Number	Check Number	Туре	Date	Name	Vendor #	Status	Reconcile Date	Void Date	Amount
20733	106914 AG BI	CCOUNTS_PAYA .E	9/30/2020	MAINTENANCE SYSTEMS OF NORTHERN OHIO	303307	OUTSTANDING			\$ 15,884.00
20739	106915 A0 BI	CCOUNTS_PAYA LE	9/30/2020	DANA FANTOZZ- SKAVNAK	6169	OUTSTANDING			48.30
20737	106916 A0 BI	CCOUNTS_PAYA LE	9/30/2020	STEVEN MYERS	13042	OUTSTANDING			48.30
20738	106917 A0 BI	CCOUNTS_PAYA LE	9/30/2020	VICTORIA J MEADOWS	14002	OUTSTANDING			46.00
20736	106918 AG BI	CCOUNTS_PAYA LE	9/30/2020	EAI EDCUATION	303392	OUTSTANDING			83.17
20735	106919 A0 BI	CCOUNTS_PAYA LE	9/30/2020	TOFT DAIRY INC	600014	OUTSTANDING			236.19
Grand Total		•				_		•	\$ 1,559,922.36



Huron City School District

# Monthly Financial Report

Fiscal Year 2021 Revenue and Expenditure Activity Through September

Randy Drewyor

Treasurer/CFO



## **Table of Contents**

FISCAL YEAR 2021 REVENUE AND EXPENDITURE ANALYSIS THROUGH SEPTEMBER	3
FISCAL YEAR 2021 MONTHLY REVENUE ANALYSIS - SEPTEMBER	4
FISCAL YEAR 2021 REVENUE ANALYSIS - JULY - SEPTEMBER	5
FISCAL YEAR 2021 MONTHLY EXPENDITURE ANALYSIS - SEPTEMBER	6
FISCAL YEAR 2021 EXPENDITURE ANALYSIS - JULY - SEPTEMBER	7

#### FISCAL YEAR 2021 REVENUE AND EXPENDITURE ANALYSIS THROUGH

#### 1. ACTUAL COMPARED TO FORECAST VARIANCE AND NET FAVORABILITY ANALYSIS

CURRENT YEAR-TO-DATE REVENUE COLLECTIONS INDICATE A

\$549

FAVORABLE COMPARED TO FORECAST

CURRENT YEAR-TO-DATE
EXPENDITURES INDICATE A

\$10,043

FAVORABLE COMPARED TO FORECAST POTENTIAL NET IMPACT
WOULD RESULT IN A

\$10,591

FAVORABLE IMPACT ON THE CASH BALANCE

#### 2. VARIANCE AND CASH BALANCE COMPARISON



SEPTEMBER CASH BALANCE IS

\$648,207

**LESS THAN LAST SEPTEMBER** 

SEPTEMBER CASH BALANCE IS

\$10,591

MORE THAN THE FORECASTED

AMOUNT

#### 3. FISCAL YEAR 2021 REVENUE SHORTFALL/SURPLUS ANALYSIS (BASED UPON ACTUAL/ESTIMATED VARIANCE)



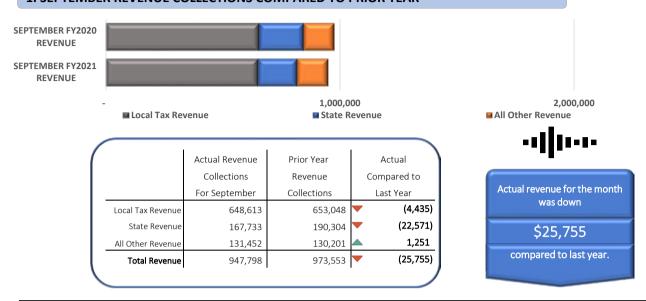
OPERATING DEFICIT OF

\$(817,536)

WILL DECREASE THE CASH BALANCE BY THE END OF THE FISCAL YEAR

### FISCAL YEAR 2021 MONTHLY REVENUE ANALYSIS - SEPTEMBER

#### 1. SEPTEMBER REVENUE COLLECTIONS COMPARED TO PRIOR YEAR



This reflects the reduction in state foundation payments that were initiated late in FY20. THe local tax revenue decrease is due to a change in roll backs and subsequent reimbursement by the state.

#### 2. ACTUAL REVENUE RECEIVED THROUGH SEPTEMBER COMPARED TO THE PRIOR YEAR



		Actual Revenue	Prior Year Revenue	Current Year	
		Collections	Collections	Compared to	)
ı		For July - September	For July - September	r Last Year	
	Local Tax Revenue	5,315,896	5,193,890	<b>122,0</b>	06
	State Revenue	522,386	604,833	<b>(82,4</b>	47)
	All Other Revenue	306,295	379,196	<b>(72,9</b>	01)
	Total Revenue	6,144,577	6,177,919	<b>(33,3</b>	42)

compared to the same period, total revenues are \$33,342

LOWER THAN THE PREVIOUS YEAR

Local tax revenue collections were up but were offset by reduction in state aid and open enrollment.

### FISCAL YEAR 2021 REVENUE ANALYSIS - JULY - SEPTEMBER

#### 3. POSSIBLE CASH FLOW VARIANCE FROM FORECAST DUE TO FYTD ACTUAL RESULTS

CURRENT YEAR-TO-DATE REVENUE COLLECTIONS INDICATE A

**\$54**9

FAVORABLE COMPARED TO FORECAST

		Cash Flow	Current Year
	Forecast	Actual/Estimated	Forecast
	Annual Revenue	Calculated	Compared to
	Estimates	Annual Amount	Actual/Estimated
Local Tax Revenue	12,051,488	12,075,917	24,429
State Revenue	1,984,210	1,991,450	7,240
All Other Revenue	1,459,782	1,428,662	(31,120)
Total Revenue	15,495,480	15,496,029	549
	•	•	<u>.</u>

The district's current cash flow, both actual and estimated indicate a favorable variance of \$549

Tracking per forecast.

#### 4. REVENUE VARIANCE ANALYSIS OF POTENTIAL IMPACT

Results through September indicate that Fiscal Year 2021 actual/estimated revenue could total \$15,496,029, a favorable variance of \$549 compared to the annual forecast total revenue. This means the forecast cash balance could be improved.

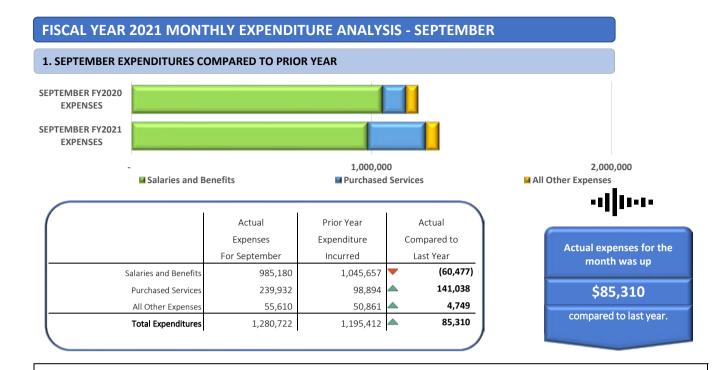
## Comparison of 5 Year Forecast Total Revenue with Actual + Estimated Monthly Cash Flow



2021 5-Year Forecast Total Revenue

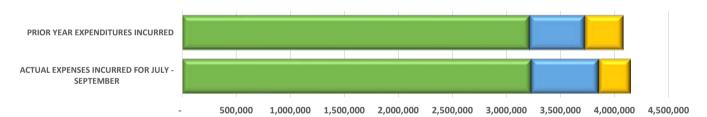
July - September Actual Revenue

Collected To-date plus October 
June Estimated Revenue Collections



Special education services are driving the increase in expenditures. COVID expense are also having an impact.

#### 2. ACTUAL EXPENSES INCURRED THROUGH SEPTEMBER COMPARED TO THE PRIOR YEAR



		i	
	Actual	Prior Year	Actual
	Expenses	Expenditures	Compared to
	For July - September	Incurred	Last Year
Salaries and Benefits	3,230,406	3,214,468	<b>15,939</b>
Purchased Services	622,790	513,424	<b>109,366</b>
All Other Expenses	294,979	353,158	<b>(58,178)</b>
Total Expenditures	4,148,176	4,081,049	67,127
(			•

Compared to the same period, total expenditures are

\$67,127

higher than the previous year

Salaries and benfits are up based on normal inflationary changes. Purchased service increases due to special needs demands.

#### FISCAL YEAR 2021 EXPENDITURE ANALYSIS - JULY - SEPTEMBER

#### 3. POSSIBLE CASH FLOW VARIANCE FROM FORECAST DUE TO FYTD ACTUAL RESULTS

CURRENT YEAR-TO-DATE EXPENDITURES INDICATE A

\$10,043

FAVORABLE COMPARED TO FORECAST

		Cash Flow	Forecasted
	Forecasted	Actual/Estimated	amount
	Annual	Calculated	compared to
	Expenses	Annual Amount	Actual/Estimated
Salaries and Benefits	11,855,799	11,810,383	<b>(45,416)</b>
Purchased Services	3,364,596	3,460,730	96,135
All Other Expenses	1,103,213	1,042,452	<b>(60,761)</b>
Total Expenditures	16,323,608	16,313,565	<b>(10,043)</b>

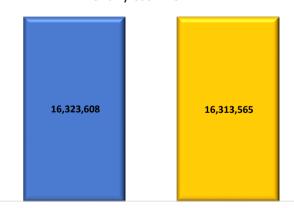
The district's current cash flow, both actual and estimated expenditures indicate a favorable variance of \$10,043.

Adjustments to the forecast will be considered after the close of October and prior to the board's approval at the November board meeting.

#### 4. EXPENDITURE VARIANCE ANALYSIS OF POTENTIAL IMPACT

Results through September indicate that Fiscal Year 2021 actual/estimated expenditures could total \$16,313,565 which has a favorable expenditure variance of \$10,043. This means the forecast cash balance could be improved.

### Comparison of 5 Year Forecast Total Expenditures with Actual + Estimated Monthly Cash Flow



2021 5-Year Forecast Total Expenditures July - September Actual Expended todate plus October - June Estimated Expenditures